



Our Panelists Today

Lynn Patterson, Kennesaw State University, USA Denis Gillet, EPFL, Switzerland Dirk Malzahn, OrgaTech GmbH, Germany Andrew Sung, New Mexico Tech, USA Stephen White, University of Huddersfield, UK

eL&mL 2012 • B.J. Krämer



Analytics

Use of

- IT
- OR
- Statistics

To extract useful information from data

Google/ Web Analytics
Business Analytics
Learning Analytics

. . .

eL&mL 2012 • B.J. Krämer Folie 3



Learning Analytics?

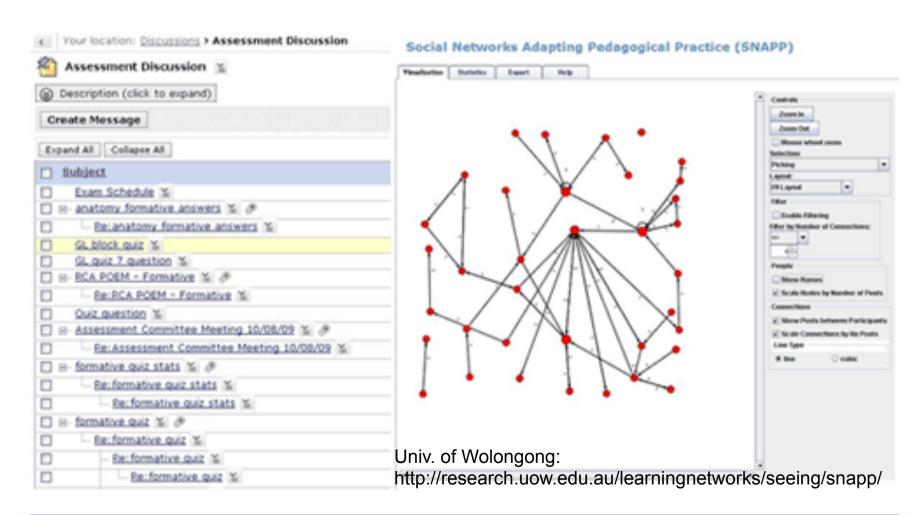


eL&mL 2012 • B.J. Krämer

4



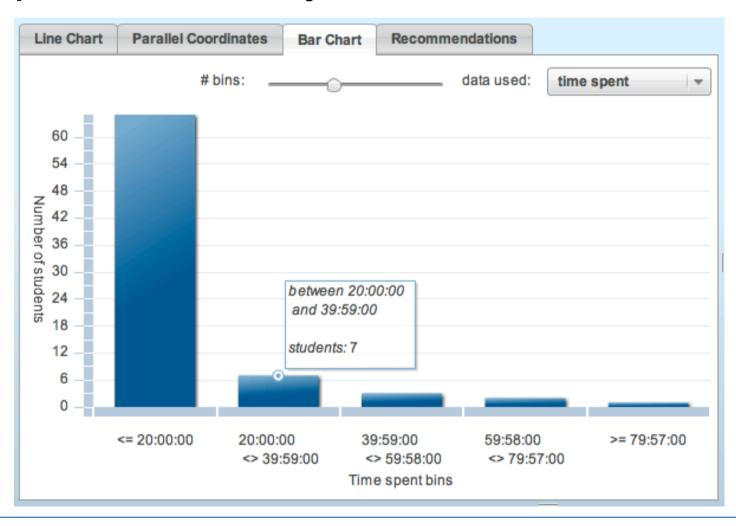
Example: Network of Interactions (SNAPP)



eL&mL 2012 • B.J. Krämer 5



Example: Student Activity Monitor (KU Leuven)





Target Groups & Purposes

- Educators
 - Improve teaching support (IST guidance, learning design, content, ...)
 - Understand & predict student performance and behavior
 - **.** . . .
- Individual learners
 - Personalize recommendations, learning environments options
 - Optimize learning process
 - **.** . . .
- Groups of learners
 - Analyze & exploit social interaction structure
 - Enhance collaborative interaction
 - ...
- Tool builders



Topics of Interest

- What can we observe and how?
- What is working best and worst?
- How can we increase the attention of students?
- Which methods and tools work well in which context?
- What are current research challenges?
- What about privacy?

. . . .

eL&mL 2012 • B.J. Krämer



LEARNING ANALYTICS THE GOOD, THE BAD AND THE UGLY

DENIS GILLET

SWISS FEDERAL INSTITUTE OF TECHNOLOGY IN LAUSANNE - EPFL

ACHI, VALENCIA, SPAIN, FEBRUARY 3, 2012





BACKGROUND

- STELLAR European Network of Excellence on Technology Enhanced Learning
 - Project: http://www.stellarnet.eu
 - Portal: http://www.teleurope.eu
- Activities and Instruments dedicated to Research and Education 2.0



BACKGROUND


- ROLE European Integrated Research
 Project on Responsive Open Personal
 Learning Environments (PLE)
 - http://www.role-project.eu
 - http://www.role-widgetstore.eu
 - http://graasp.epfl.ch
- Ecosystem of services, platforms and actors supporting self-directed learning


THE GOOD

- The Will
 - Advanced Visualization
 - Informed Recommendation
 - Group, Personal and Ubiquitous
 Awareness (the augmented learner)
- The Way
 - Educational Data Mining
 - Federated Repositories

THE BAD

- The LMS King
 is (almost) dead,
 Long live the
 new PLE King
- From controlled institutional settings to plastic cloud ecosystems





THE BAD

- Where can we find their data?
 Federated repositories
- How do we deal with multiple identities?
 e-Identity



Harvesting
By whom,
where?



Identity matching

THE UGLY

- Added value (if any) for students or teachers?
- Privacy Kid should not be tracked (traces and patterns anonymized thanks to group login)
- Trust Who host the data and their analytics?
- Context Relevance with activities and modalities (most of the time lost in analytics)
- **Ubiquity** Blurring frontier between social activities, knowledge management and learning

CONTACT & LINKS

• denis.gillet@epfl.ch



http://interaction.epfl.ch



• http://graaasp.epfl.ch



Digital World 2012

eKNOW 2012 The Fourth International Conference on Information, Process, and Knowledge Management

Panel eKNOW / eLmL Improvement of Error Prediction in Custom Software Systems

Dirk Malzahn
OrgaTech GmbH, Germany

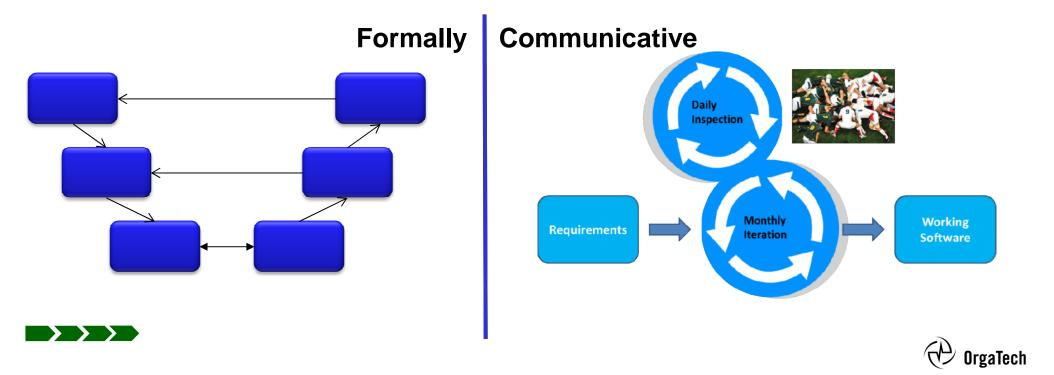




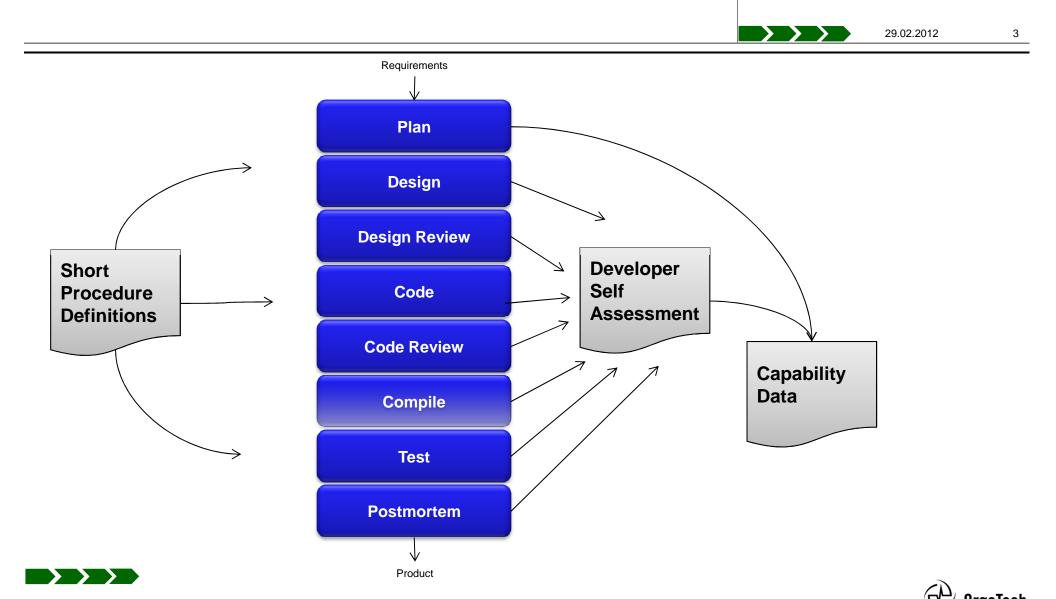
Introduction



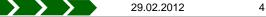
- The Quality of Custom Software is highly dependent on the qualification of software developers, using appropriate methods
- Dependent on qualification, experience and social and communication skills of the developers, the selected methodology has significant influence on the quality of the project and product

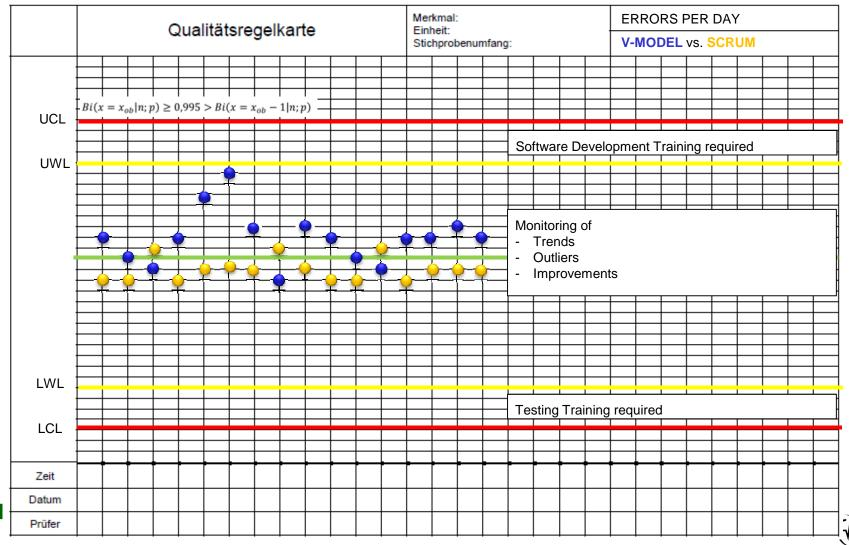


SEI Personal Software Process



Error Tracking, Methodology Selection and Training Needs Analysis by Shewhart Control Charts





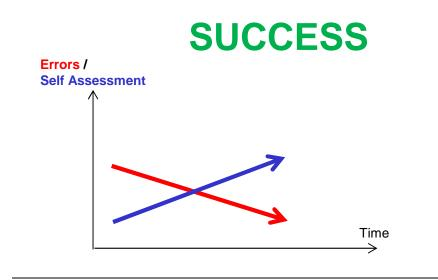


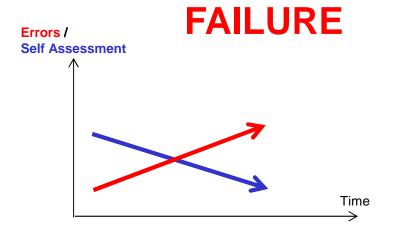
OrgaTech

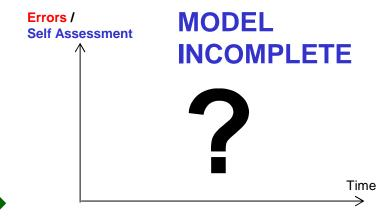
Compare Self Assessment and Error Tracking

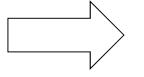


29.02.2012









ENHANCE APPROACH OR DATA BASIS



Andrew H. Sung

Department of Computer Science & Engineering New Mexico Institute of Mining & Technology Socorro, NM 87801 USA

sung@cs.nmt.edu

Socorro, New Mexico (settled 1598)



Learning Assessment

- Why?
- What to assess?
 - course objectives
 - learning outcomes
- Who to conduct assessment?
 - instructors
 - students
 - other stakeholders

Learning Assessment

- How to assess?
 - questionnaires, surveys
 (students, graduates, alumni, employers, etc.)
 - teaching evaluations
 - instructor / faculty self-study

Course Objectives and Program Outcomes

- Course objectives can be measured immediately at course completion
- Program outcomes require longer-term evaluation through a variety of mechanisms
- Formulate relevant, meaningful, and measurable objectives and outcomes
- Develop effective algorithms and tools for measurement
- Documentation is required

E-learning Assessment

- Course objectives
- Educational program outcomes
- Technology and delivery method
- Cost-effectiveness, etc.

Data Collection and Analysis

- Challenges in E-learning Assessment
 - diverse audience
 - geographical / temporal constraints
 - different tools, technologies, delivery modes
- E-learning provides many opportunities for data collection
- Evaluation of learning effectiveness can be assisted / enhanced through data analysis

Questions

- ⇒ To what extent can data analytics be used to
 - simplify the task of E-learning assessment?
 - produce reliable assessment of learning effectiveness?

⇒ Methods / guidelines / tools / algorithms?

Data Analysis Techniques

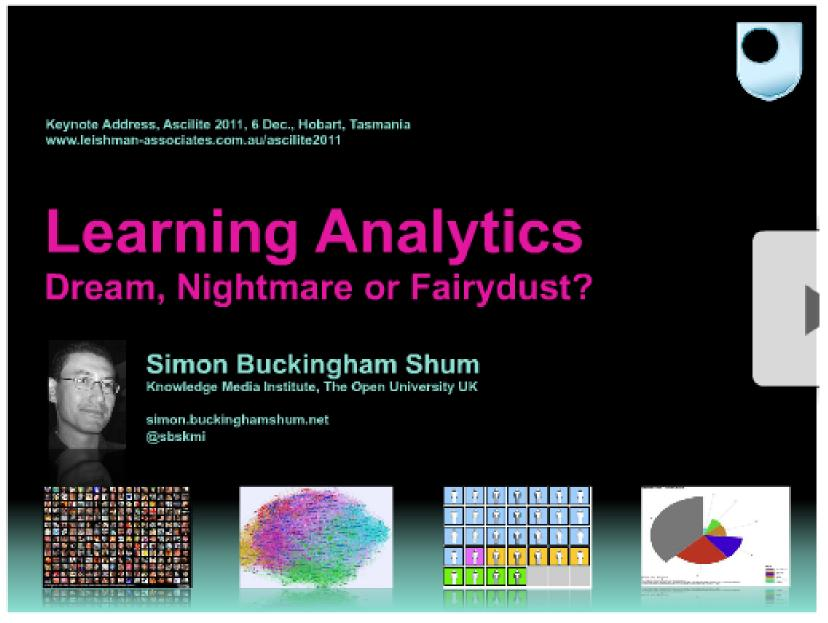
- Factor analysis
- Learning machine modeling, feature ranking and selection
- Important factors in e-learning effectiveness?
 - Motivation of students
 - Preparation and experience of teacher
 - Ease of use of technology
 - Delivery method

Learning Analytics: Goals, Methods, Trends

eKnow / eLmL Panel


Stephen White IARIA Fellow


The analogy used by Simon really hit home to me...



the biggest innovation in aquatics has arrived.

Understanding what is happening inside your aquarium is vital to ensuring that the aquatic life remains healthy. This revolutionary water monitoring device allows you to continuously track the changes in the water parameters, alerting you to the problems before they affect the fish. Protect your fish with a seneye monitor.







How is your aquatic ecosystem?



"This means that the keeper can be notified before water conditions directly harm the fish—an assured outcome of predictive software that lets you know if it looks like the pH is due to drop, or the temperature is on its way up.

This way, it's a real fish saver, as opposed to a forensic examiner, post-wipeout."

(From a review of Seneye, in a hobbyist magazine)

How is your learning ecosystem?



This means that the teacher can be notified before learning conditions directly harm the students — an assured outcome of predictive software that lets you know if it looks like engagement is due to drop, or attainment is on its way up.

This way, it's a real student saver, as opposed to a forensic examiner, post-wipeout.

join us in the water sensing revolution The seneye device is revolutionising keeping fish by allowing dramatically reduced fish death. The seneye allows fish keepers to truly understand what happens inside their aquarium or pond by monitoring the harmful parameters which aren't detectable to the human eye. A seneye device dramatically improves the frequency, accuracy, sensitivity, and robustness of water sensing to ensure that aguatic life does not just survive, but thrive! also ideal for planted tanks seneye home seneve pond seneye reef seneue seneue seneye cloud dashboard seneve+ The seneye+ includes the A revolution in aquatic water Easily view all your readings monitoring, the seneye cloud disposable seneye slide, eonline from any location and seamlessly allows you to view mail alerts, sms alerts, instantly see if they are OK. the results from your seneye automatic online graphing, Simply log on to your device on any internet and personalised advice. personalised online enabled product. Your Replacing and activating the dashboard to see graphs of readings can be automatically slide takes a minute and then your readings as well as the your device will take predictions on if there is uploaded using a variety of

readings for pH and

ammonia.

going to be a problem in the

future.

connection and then viewed

where ever you are.

The pond version is something that I had been discussing recently...

www.koisense.net



Koi Sense

Discussion Forum





(my baby champion)

... because I keep koi for a hobby – actually...

I Keep Water, not Koi

Because an optimum environment is vital

These all contribute:

kΗ

рН

Nitrification

Ammonia

Nitrate

Water tests are available – used a lot by new koi keepers - but... how the koi behave is an indicator of something not being right – by monitoring them I am monitoring the environment I would suggest...

Same with education

DANGER



An impressive use of technology – which may be needed by some.

But... will it result in loss of ability to park? What happens the day it doesn't work?

A tutor, through observing and interacting with their students, can identify what is good or bad.

Potential for de-skilling tutors and adding to cognitive burden of students

So... not suggesting there is no need for learning analytics.

But... need to very carefully consider:

- When to apply?
- Who it is aimed at?
- Who will benefit?
- * What may we lose?