

S

Challenges for IP 2020

Kiran Makhijani

Senior Research Scientist, Future Networks Huawei Technologies, US Research Center, CA

July 2016

Agenda

Rethinking Network protocols

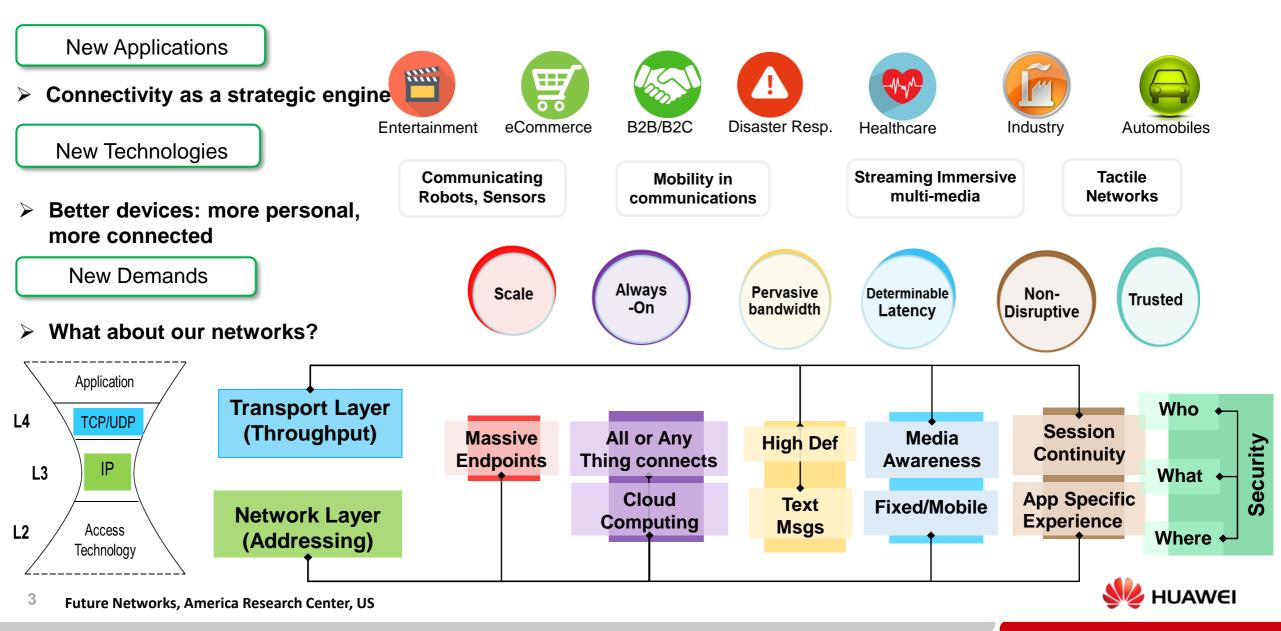
New use cases and scenarios

Challenges in

- Network Addressability
- Transport
- Security
- Network operations



New Use Cases And Scenarios - Rethinking about IP Networks



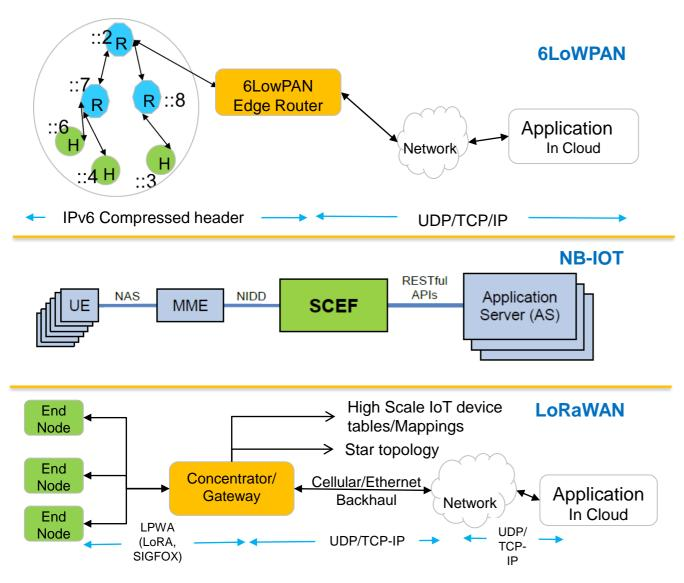


Challenge: Network Layer Addressing

- Massive Endpoints
- Application Silos
- Session Continuity



Do we need to Address Every Connected Device by IP?



Many IoT Communication Technologies

Cellular -

- Based on open alliances (SIGFOX, LoRA)
- 3GPP Backed LTE-M, EC-GSM, NB-IOT Wireless
 - IEEE 802.15.4: Low Rate WPAN

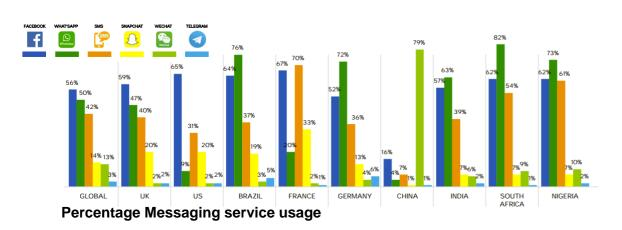
Protocol	Addressing Scheme					
6LoWPAN	Compressed IP					
NB-IOT	Non-IP data support					
LoRaWAN	 DevEUI - 64 bit end-device identifier, DevAddr - 32 bit device address AppEUI - 64 bit application identifier, GatewayEUI - 64 bit gateway identifier, 					

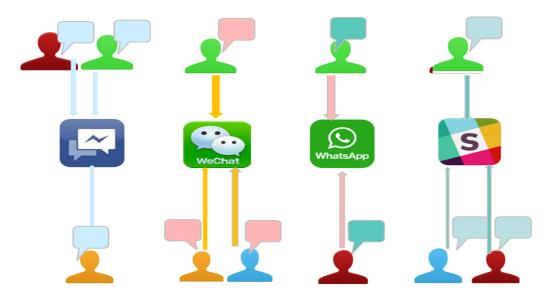
No Clear Single IOT Solution <u>However</u>

- ✓ Different Requirements and Deployments
- ✓ Embrace Heterogeneity and Scale
- ✓ Application or Business logic in Cloud



Network Centric Applications of App-Aware Networks?





Prominent Communications - Chat, Instant messaging Applications

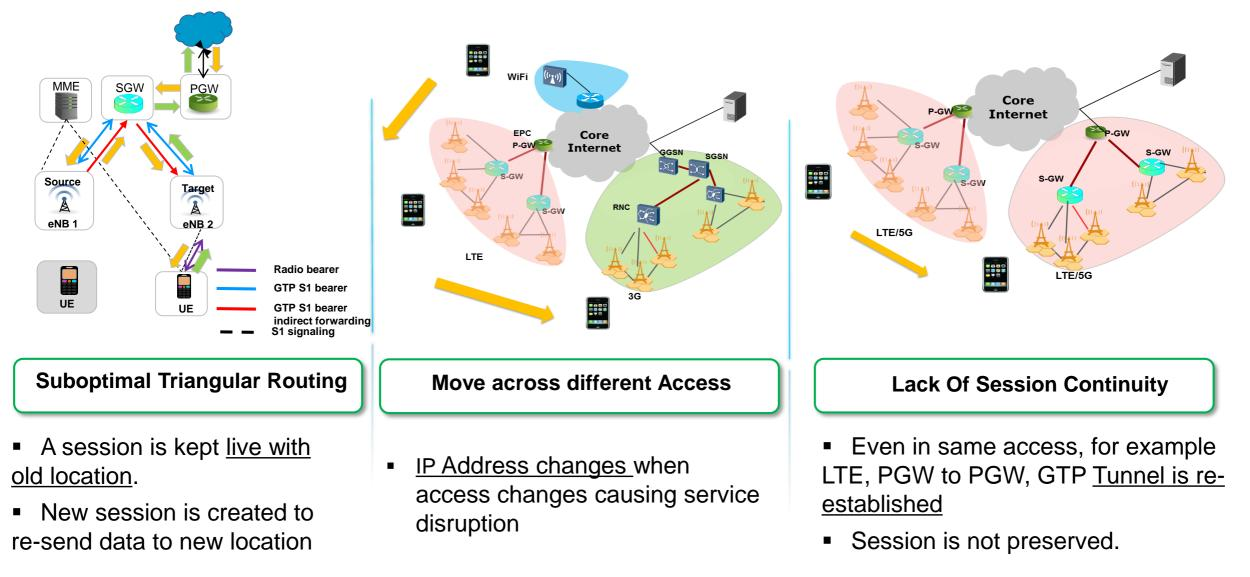
- Multiple User accounts For Multiple Applications
- No Cross-application Communication
- Applications driven communications more complex
 - User Management
 - Active Connection state
 - Application based security (Generally less secure)

A Case for Unified ID Space - What if

- All apps get same unique ID ('who is').
- And talk to each other
- A Network ID recognized uniquely and globally accessible



Ubiquitous Connectivity == Session Continuity in Motion



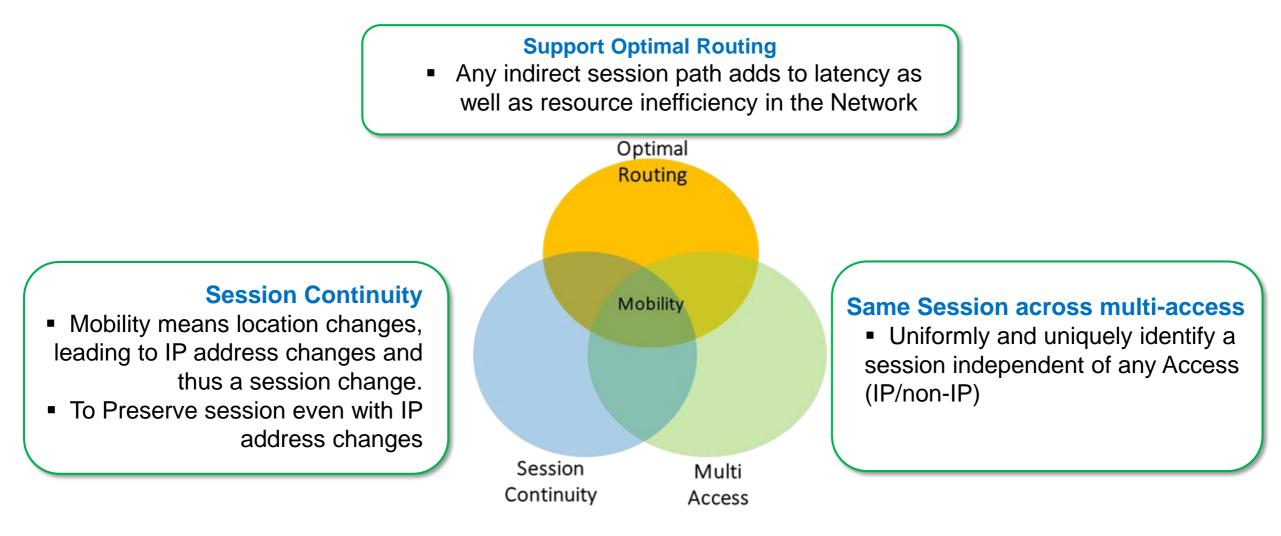


State Of the Art - Standardized solutions

SDO	Solution	Methodology	Advantages	Limitations	Market Proven
IETF	Mobile IPv4	Home Agents, Home Address, Care-of addresses	Use of IPv4, retain same ip address	Handover latency, signaling overheads in transition, suboptimal triangular routing, Limited QOS	
IETF	MIP V6	Address Autoconfig, autodiscovery of neighbors, Care-of-Addresses use of ipv6 hdr options for destination options	Always On Use of IPv6 Session persistence	Handoff latency, Limited awareness of heterogeneity, requires kernel changes, Security issues	
3GPP	3G/GTP	Tunnels through eNB, S-GW and P-GW	Fast handoff	Tunnel re-creation on move, no session continuity.	Yes
3GPP	4G/LTE/GTP	Tunnels through eNB, S-GW and P-GW	Fast handoff	Tunnel re-creation on move. Service continuity is limited within a P-GW	Yes
IETF	Proxy Mobile IPv6 (PMIPv6)	Mobile Access Gateway (MAG) and Location Mobility Anchor (LMA)	Fast handoff retain same ip address	Session continuity limited to local administrative domain, centralized LMA may not scale well.	Yes
IETF	Distributed Mobility Management (DMM)	Mobility anchors, partial session distribution	Fast handoff	Triangular routing only for on-going sessions same as Mobile IP. Optimized for new sessions only. No RFC yet	
IETF	LISP	ID separation from location. Both ID and locator are IP address based	Use of ID over IP	Under Research	waiting for multi- vendor adoption.

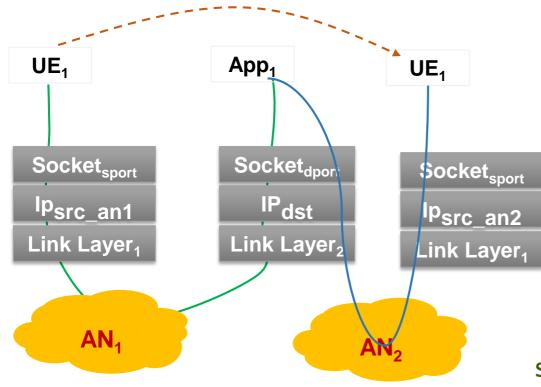


Achieving Ideal Mobility Solution





Review Of IP Network Layer Problems



Review of Scenarios

- 1. Massive Endpoints and every thing is connection worthy
- 2. Session Continuity and mobility support
- 3. Cross-Siloed App communication

Session_{old} = {Ip_{src_an1}, IP_{dst}, Socket_{dport}, Socket_{dport} }
Session_{new} = {Ip_{src_an2}, IP_{dst}, Socket_{dport}, Socket_{dport} }



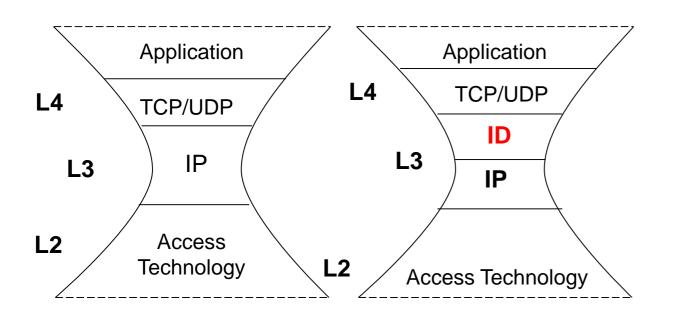
ID Oriented Networking - ION



11 Future Networks, America Research Center, US

Splitting Network Layer

Dissociate Location (Point of Attachment) from the Object/Entity itself



ID Sublayer

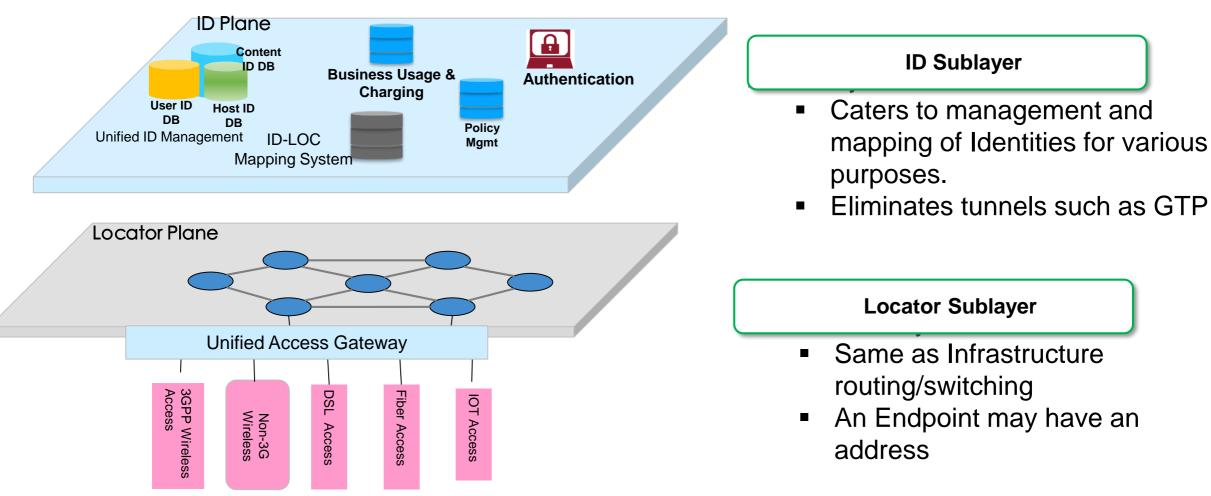
- Universal mobility and global reachability
- A user, host, content, and virtual network
- Remains unchanged

Locator for routing:

- Address aggregation and
- Longest prefix matching
- Locator varies from place to place



ID Oriented Networking (ION) A Viable Approach



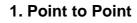


ION Makes Networks App-Friendly No Application Isolation

ION Sockets

- Connect with ID based sockets
- IP layer locates source and destination ID and sets up path





Mary's ID

53

User offline



APP APP **APP** APP **ION Socket API** ID Attr. XXX В XXX Global Unified ID space Host Global IP network Host

Jan's ID Jan's ID Marv's ID ----WeChat WeChat 5 Cr John's ID Joe's ID Ann's ID 2. P2MP & MP2MP 3. Asynchronous

Sessions based on ID

Mapping system guarantees ID is

Unified ID Space

All apps get same unique ID

1. Point to Point

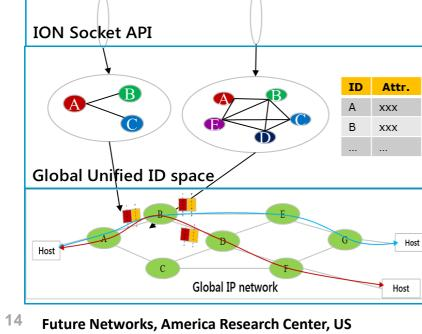
('who is').

- Group Communication with ID
- 3. Support Active/Passive Comm.

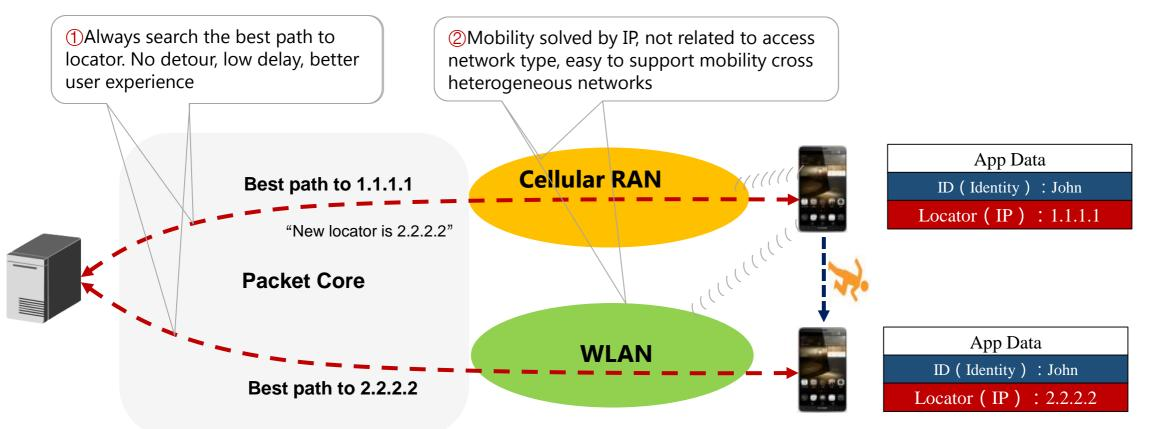
One Place to Manage

Unified ID Plane





ID Plays a Central Role in Mobility

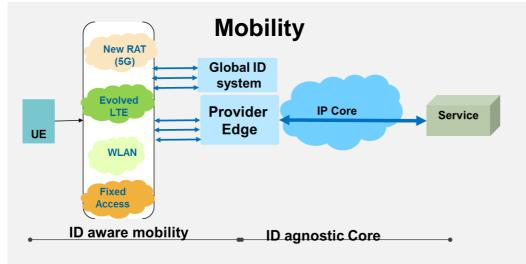


1. No Detour to EPC Anchor

- End-to-End latency is minimized and the user will have a better experience.
- 2. Access network type independent mobility
 - No mobility gateways or agents



ION Unlocks New Opportunities Beyond Mobility



• Delivers Better Service Experience

- Optimal traffic path selection
- No detours to mobility anchor point
- Simplified Network Operations
 - Unified ID plane for any fixed and mobile access
- ID Agnostic Stable Core
 - FIB remains locator based
 - As user moves, no route change triggers

Benefits and Opportunities



- \circ Communication
 - P2P Communications without servers
 - Cross-silo communication possible
 - ID based Group-communication (PIM free)
- Accelerated applications deployment
 - Network/Topology change agnostic
 - Focus on business logic not network
- \circ Refined Edges
 - Fine grained ID aware TE, Policy, LBs
 - ID based End to End Security



ION Protocols: Examples

• LISP

Location Identifier Separation Protocol

• HIP

Host Identity Protocol

HIMALIS

Heterogeneity Inclusion and Mobility Adaptation through Locator ID Separation

• LINA

Location Independent Network Architecture

• GSE

Global, Site, End system





2015

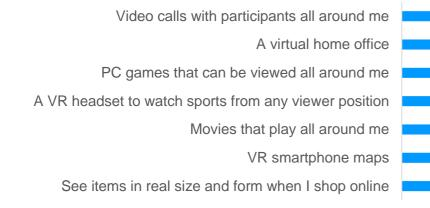
Challenge: Transport Layer Throughput

- Ultra High Definition Media
- □ RTT
- Packet loss



Recent Transport Trends – Immersive Experience

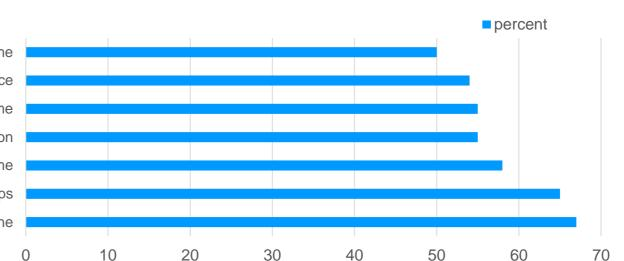
Consumer survey on VR services

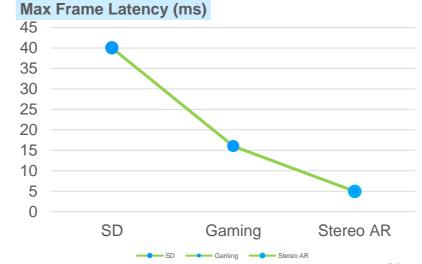


Source: Ericsson ConsumerLab: ConsumerTrends 2016

VR User Experience Challenges

- Frame Latency Decouples from virtual world
- > Causes disorientation



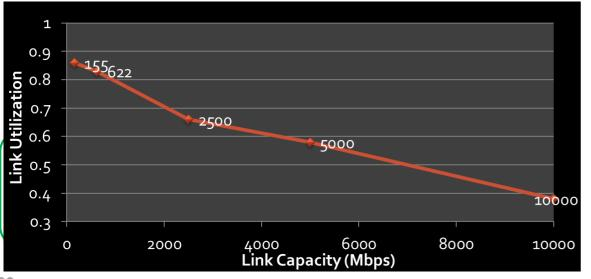




Source: http://blogs.valvesoftware.com/abrash/latency-the-sine-qua-non-of-ar-and-vr/

Available bandwidth is not used well





Bitrate for a video format

bits per pixel X resolution X frame rate

Conventional TCP Throughput

Throughput $\leq \min(BW, \frac{WindowSize}{RTT}, \frac{MSS}{RTT} * \frac{1}{\sqrt{p}})$

Example - Packet Loss Consequences

Bandwidth = 100 Mbps; Delay = 60 ms, packet loss rate 1/10000, Actual throughput: 23 Mbps

NS-2 Simulation (100 sec)

Link Capacity = 155Mbps, 622Mbps, 2.5Gbps, 5Gbps, 10Gbps,

Drop-Tail Routers, 0.1BDP Buffer

5 TCP Connections, 100ms RTT, 1000-Byte Packet Size



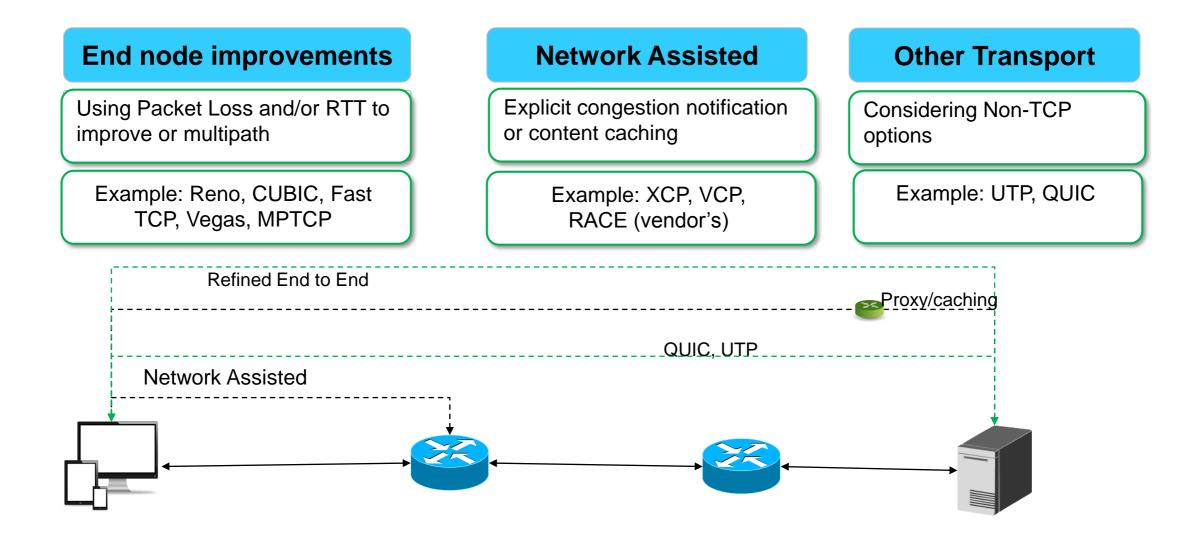
Future Networks, America Research Center, US Source: Presentation: "Congestion Control on High-Speed Networks", Injong Rhee, Lisong Xu, Slide 6

Why Application Throughput Matters?

Bandwidth requirement	SD	HD	FHD	Quasi 4K	Basic 4K	Ultra 4K	Quasi-8K	Basic 8K	Ultra 8K	Quasi VR	Basic VR	Ultra VR
Resolution	640*480	960*720	1920*1080		3840*2160			7680*4320		4K*3 (2K*2K*2)	10K*3 (5K*5K*2)	32K*3 (16K*16K*2)
Frame rate	25/30	25/30	25/30	25/30			25/30	50/60	100/120	50/60	100/120	100/120
Color depth	8	8	8	8			10	12	14	10	14	14
Sampling/ Compression	YUV 4:2:0 & H.264 YUV 4:2:0 & H.265/HEVC											
Minimum bit rate (M bit/s)	2	4	8	15			50	100	220	68	773	7920
Minimum bandwidth (*1.5, M Bits/S)	3	6	12	23	45	75	75	150	330	101	1160	11880
Delay(ms)	100	100	100	50	50	40	40	25	25	20	15	15
Packet loss ratio	1.0E-03	1.0E-04	1.0E-04	1.0E-05	1.0E-05	1.0E-05	1.0E-05	1.0E-05	1.0E-06	1.0E-05	1.0E-06	1.0E-08

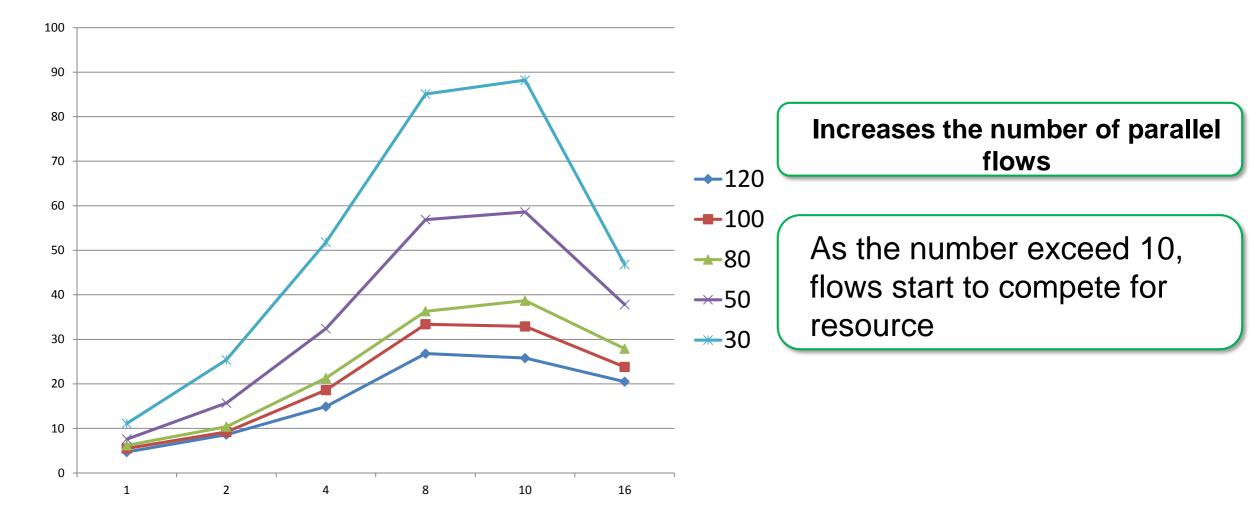


Transport Optimizations and Improvements Solution Space



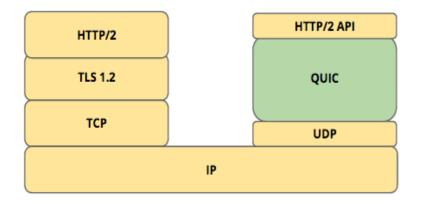


Multiple paths - Improving Throughput using MPTCP

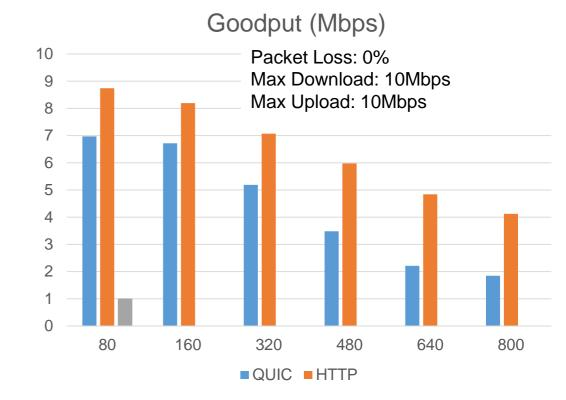




QUIC – A new Transport Protocol



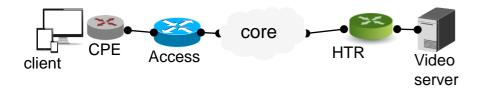
- Replace TCP + TLS with UDP based solution
- Fast than TLS in secure connection setup
- Solve TCP line blocking for HTTP

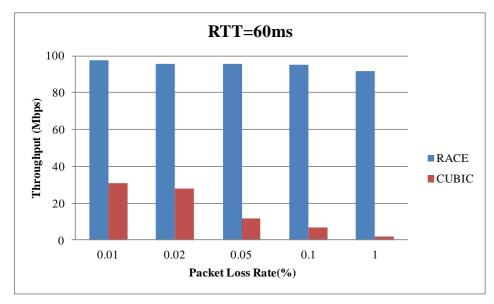


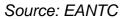
http://www.connectify.me/blog/taking-google-quic-for-a-test-drive/



Network based - RACE and HTR (High Throughput Router)







RACE - Rapid CWND size increase

- Adjustable target rate,
- Distinguishes congestion from random packet losses
- Efficient adjustment of the CWND size to achieve high throughput.

Intelligent Data Analysis

- Collects multi-dimensional application and network information of each TCP flow
- Engine to process the application-layer requirement and network-layer status to obtain information for intelligent congestion control identification

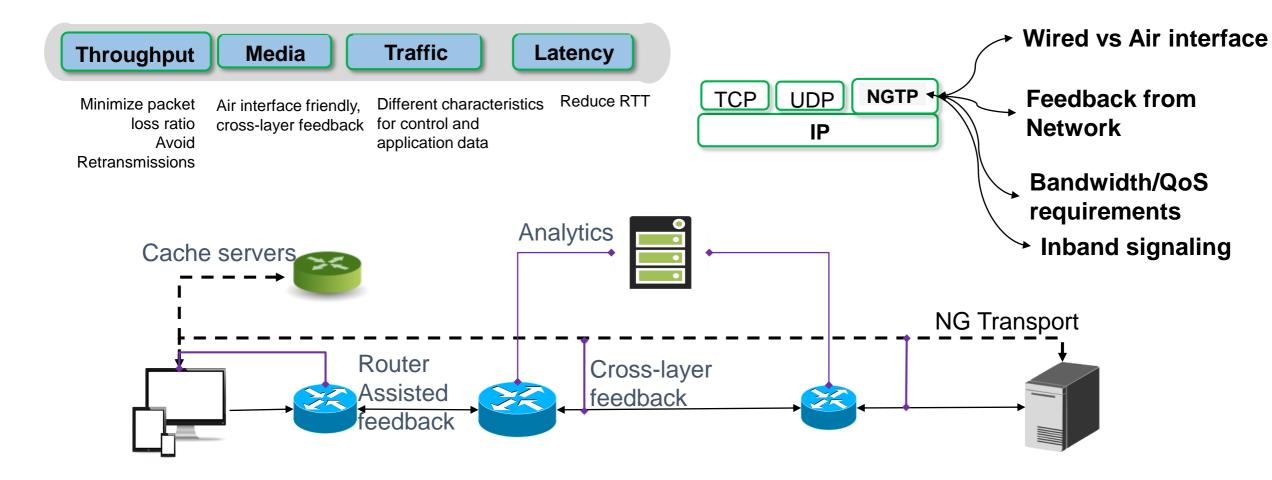


State Of the Art - Standardized solutions

Solution Methodology		Advantages	Limitations	Market
TCP	End to end byte-based transport, Congestion window control 3-step connection setup	 Reliable, in-order delivery 	 Line header block Poor real-time ability Difficult multi-homing implementation Vulnerable to denial of service (DOS) attacks (SYN flood) 	All over
SCTP	Stream-based Reliability Supports ordered un- ordered	 Selective acknowledgement Eliminates head of line blocking Reduces DOS due to 4-way connection (cookie) Congestion avoidance via fast retransmission. Multihoming thru heartbeat 	 Requires App changes No load sharing 	SS7, NAS signaling on LTE
MPTCP	Multiple path using TCP options	 No app changes Resilience through usage of alternative path Can do load sharing 	Scale issues for high number of multiple connections	Mobile devices
QUIC	Session Establishment, Flow Control Error Correction, Congestion Control	Fast connection setup	Is mainly used in single browser environment.	Yes



Transmission Media Aware Transport Efficiency A Comprehensive Approach





Potential Research ideas of new transport

Transport layer based on measurement

Multi-stream transport

The problem of current mutli-stream transport: MPTCP, which is

Key Point: Researching on a new parallel CC algorithm for the high

PATH1

PATH2

PATH3

efficient algorithms in high throughput.

throughput & low latency requirements of VR/AR.


mainly focused on reliability and improving throughput moderately, lack

(RTT, loss) ≠ congestion Classic CC only measures RTT and loss rate, can not measure the congestion.

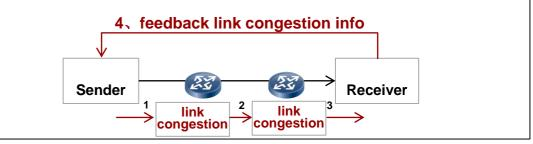
The real congestion is determined by the available BW of the bottleneck. How to get that info?

Key idea: Introduce accurate measurement into new CC to measure available BW and network delay to meet the high throughput and low delay requirements of VR/AR.

Key point: 1) VR needs low latency & high throughput. So we are researching on a new AQM Algorithm with small buffer instead of large buffer. 2) Part of port utilization is converted to queue, instead of physical buffer.



Key point: network layer and transport layer interact with each other. The network devices feedback the link idle rate and congestion info, and then transport layer increase cwnd in one step based on the link idle rate, which can improve the throughput and meet the low delay requirement.





Receiver

throughput and low delay requirements of VR/AR.

roughput. So we are all buffer instead of ted to gueue. **Key point:** network layer and transport The network devices feedback the link then transport layer increase owned in

Sender



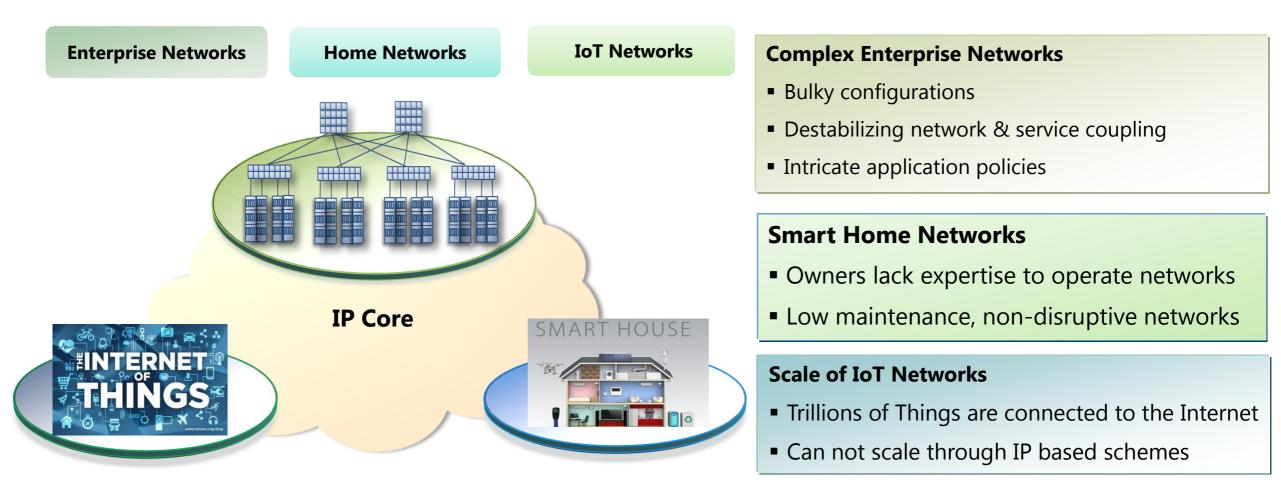
Autonomic Networking

Intelligence and Security DNA



²⁹ Future Networks, America Research Center, US

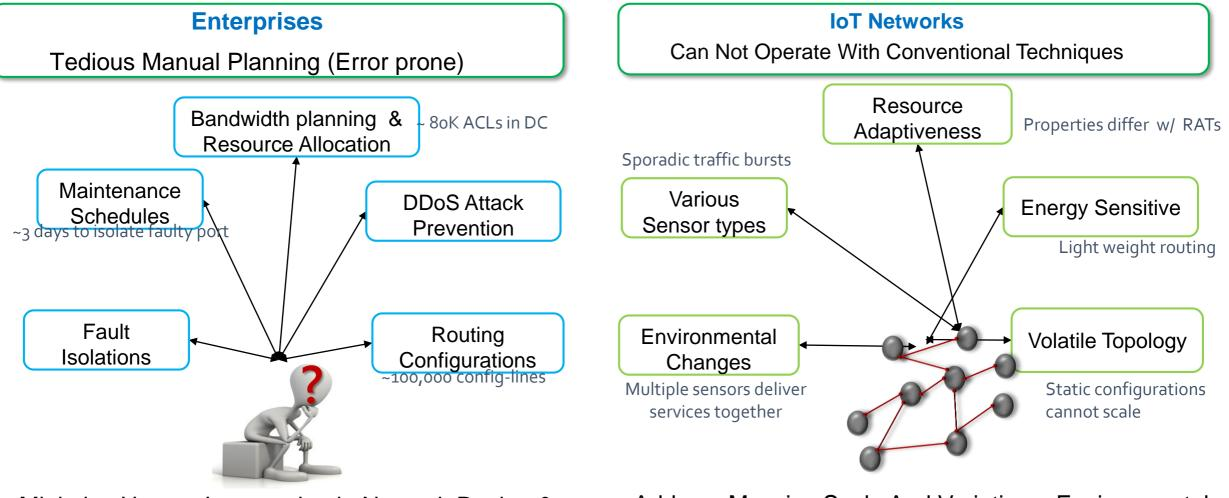
Why Intelligent Networking?



Conventional routing protocols were not designed for such diverse eco-systems



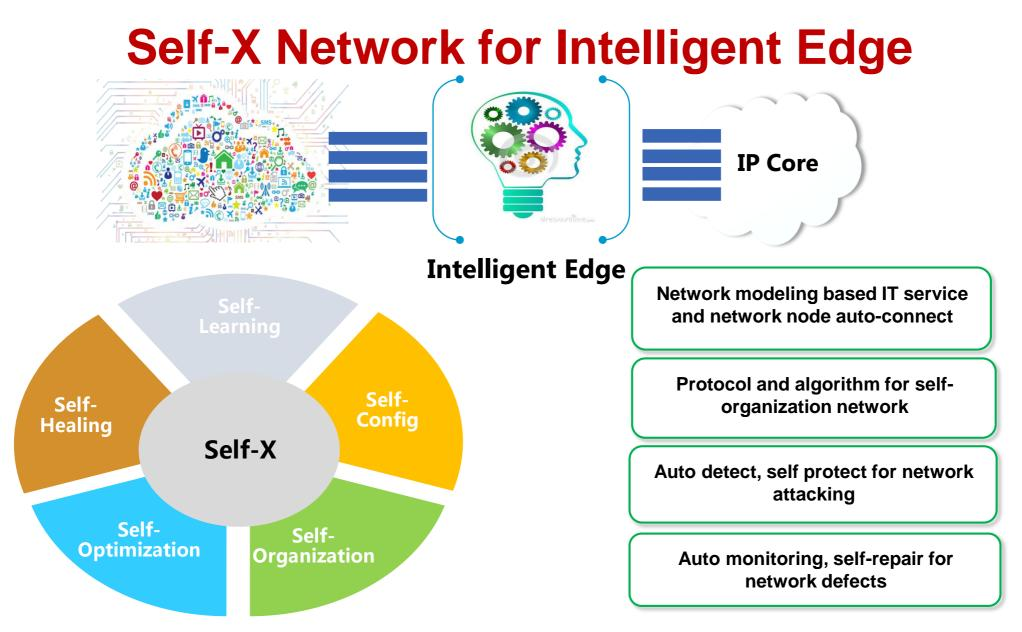
Organizing Next generation of Networks



Minimize Human Intervention in Network Design & Operations

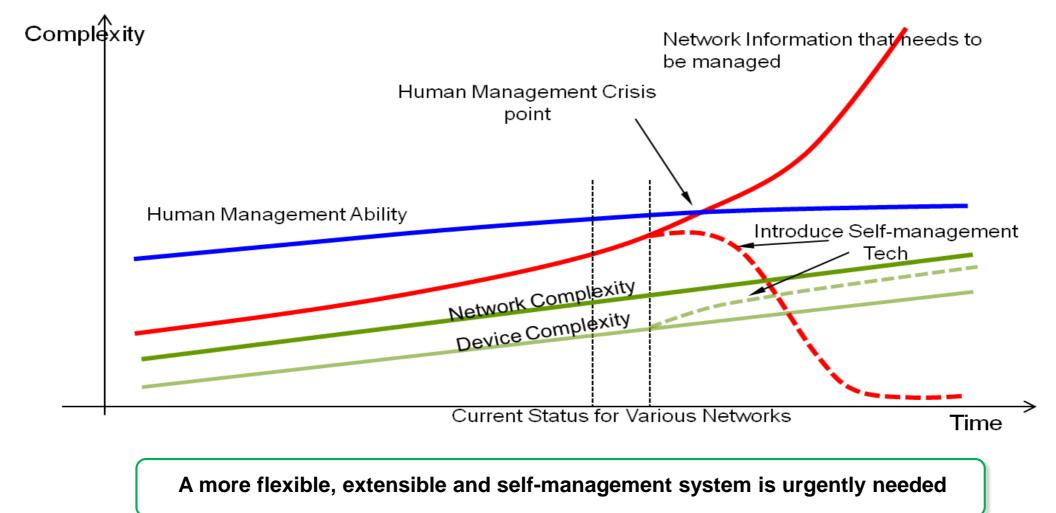
Address Massive Scale And Variations, Environmental Constraints





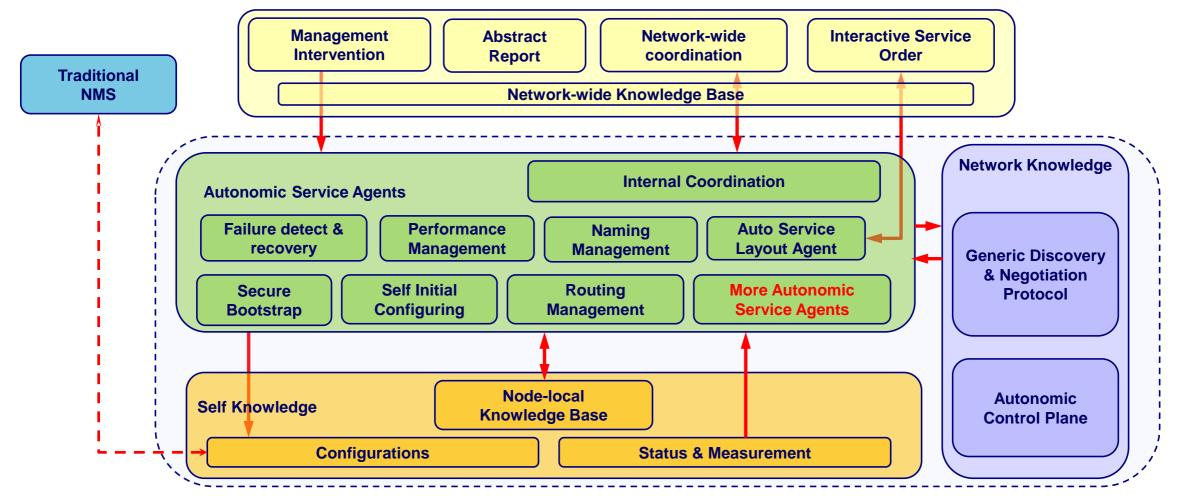


Self-Organizing Reduce management complexity





Architecture of Protocol-oriented Autonomic Network



- Universal autonomic-oriented signaling protocol platform, which supports generic discovery & negotiation & synchronization functionalities, independently from any specific objectives
- The intelligent devices would be able to decide the best behaviors by themselves with the knowledge supplying from other node and network-wide knowledge base



³⁴ Future Networks, America Research Center, US

Machine Learning - Mechanism for Self decision

Machine Learning can be used to extract rules used in network management and classify the various statuses inside and outside the system (obtained from measuring and monitoring)

- Traditional system design Handling a known scenario explored during design time
- □ If not, the case is classified as "uncertainty". Artificial intelligence is needed for this case

Artificial intelligence in Network systems can take decisions and makes the system capable of solving problem

Algorithms with generic characteristics can be used. No need for a specific logic for every new situation

 Using artificial intelligence for data analysis; complementing with use of traditional data analysis in artificial intelligence

Machine learning is the only way to percept unknown without human intervention.

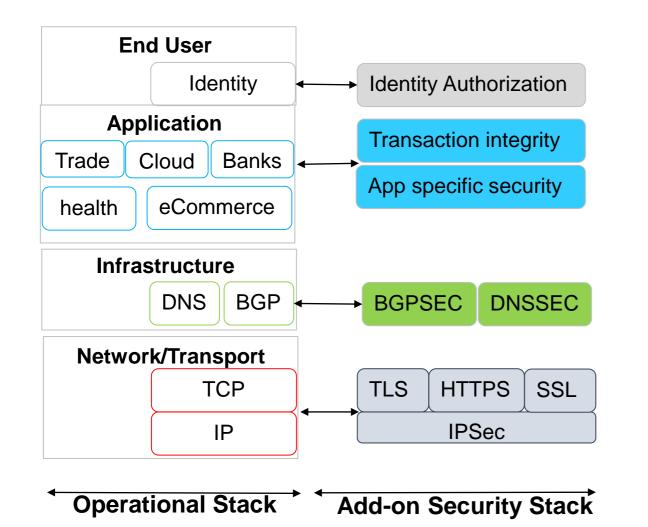
Real-time decision needs processed rules and real-time small data

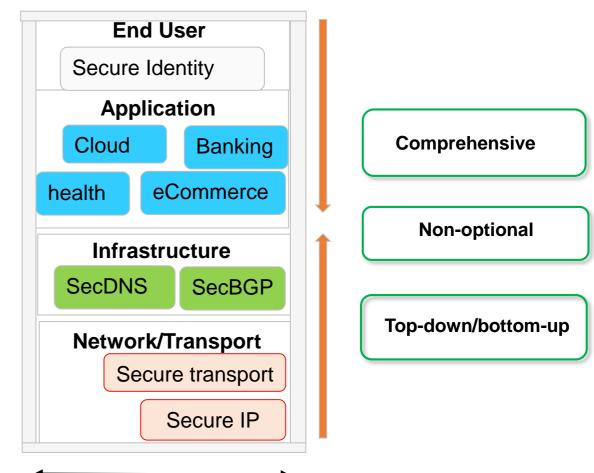




³⁵ Future Networks, America Research Center, US

Security Is Fragmented





Secure operational Stack



Protocols for IP 2020: A Summary



TransportNew TransportLayer(Maximize Throughput, Minimize Congestion)

ID for "Globally" Unique Identity Layer (Mobility-Embedded)

NetworkIP Address as Genuine LocatorLayer(Connectivity-Centric, Longest-Prefix Match)

Security DNA



Self-X Networking Autonomic Networking

Thank you

www.huawei.com



38 Future Networks, America Research Center, US