Data, Information, Food, and Thought: Some Common Concerns

IMMM 2015

Subhasish Mazumdar New Mexico Tech Socorro, NM, USA • Is there any difference?



- *Data* consists of facts and figures as they are first encountered.
- *Information* is data processed and presented to provide greater value to its user for analysis, monitoring, or decision making.



- *Data* consists of facts and figures as they are first encountered.
- *Information* is data processed and presented to provide greater value to its user for analysis, monitoring, or decision making.
- Is this transformation not like *cooking*? Yet · · ·



- "Cooking ... is an art of various forms, the object of which is to give ordinary observations the appearance and character of those of the highest degree of accuracy."
 - "One of its numerous processes is to make multitudes of observations, and out of these to select only those which agree, or very nearly agree."



- Demand for information and demand for food.
- How are these demands being satisfied?



- · · · inventory, payroll, customers, products, · · ·.
- Unsatisfactory solutions: COBOL programs working on files.
- IBM had a better solution: *databases*. Separate the static data structure from the dynamic transactions; manage both using a DBMS.





Electronic data management systems were "completely ad hoc and higgledy-piggledy." —Chris Date



Electronic data management systems were "completely ad hoc and higgledy-piggledy." —Chris Date

- 1. Data model was far removed from the real world! Solution: Relational Databases
- 2. Information modeling was hard! Solution: Conceptual Modeling



- Source of data: the real world;
- Target audience: users who learn about the miniworld by querying the database.
- Contents *reflect* the real world: initially populated and regularly updated.





- Source of data: the real world;
- Target audience: users who learn about the miniworld by querying the database.
- Contents *reflect* the real world: initially populated and regularly updated.






Databases \Rightarrow Information-centric Organizations ¹⁰

• Database provides an artificial reality that is shared at all levels of the enterprise!

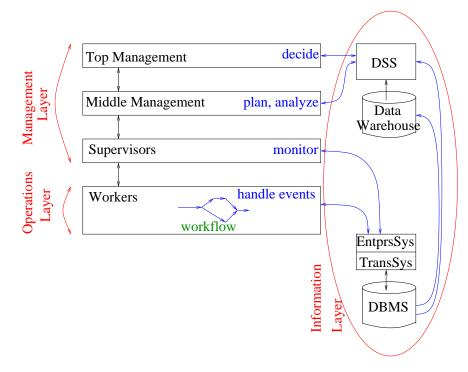


Databases \Rightarrow Information-centric Organizations 11



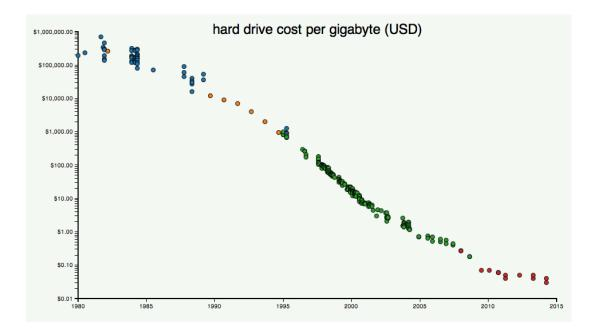


Prediction \rightarrow Profit





Data packrats rejoice



http://www.mkomo.com/cost-per-gigabyte-update





























"We have found a close relationship between how many people search for flu-related topics and how many people actually have flu symptoms. Of course, not every person who searches for *flu* is actually sick, but a pattern emerges when all the flurelated search queries are added together."

"We compared our query counts with traditional flu surveillance systems." — Google

https://www.google.org/flutrends/about/how.html

Detecting influenza epidemics using search engine query data. Ginsburg, J. et al.x Nature 457, 2009.



Google: flu search

United States Historical estimates See data for: ÷ United States Flu Activity Influenza estimate Google Flu Trends estimate United States data 8.866 6. 50 2005 2010 2011 2012 2013 2004 2006 2007 2008 2009

United States: Influenza-like illness (ILI) data provided publicly by the U.S. Centers for Disease Control.



Mapping change in science: Bibliometrics 19

- Start with citation data from Thomson-Reuters' Journal Citation Reports 1997-2007, which aggregate, at the journal level, approximately 35,000,000 citations from more than 7000 journals over the past decade.
 - Categorize citations by subject matter.

Mapping Change in Large Networks. Rosvall, C.T. and Bergstrom, M. PLOS One. January 27, 2010.



Mapping change in science: Bibliometrics 20

• Alluvial diagram.

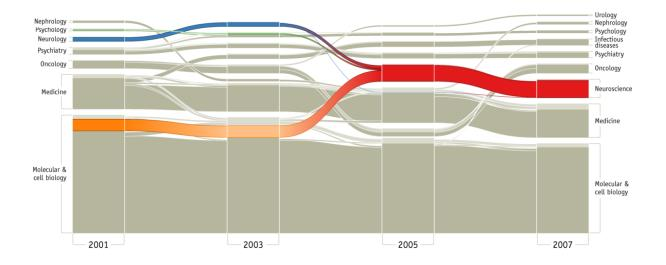
Height of a bar \rightarrow number of citations in a field.

Significance of a field: only cited papers from journals within their own.

Higher significance \rightarrow darker color.



Mapping change in science: Bibliometrics 21





- Google digitized books and created a database of *n-grams* of roughly 4% of all 20th century books published up to the year 2008.
- *Wordnet*: labeled each word (1-gram) with a mood score.
- Acerbi et al. combined these.

The Expression of Emotions in 20th Century Books. Acerbi, A. et al. PLOS One, March 20, 2013.

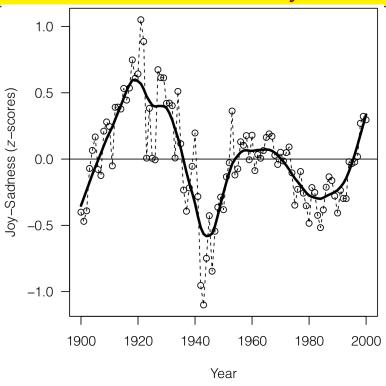


Emotions in 20th-century books

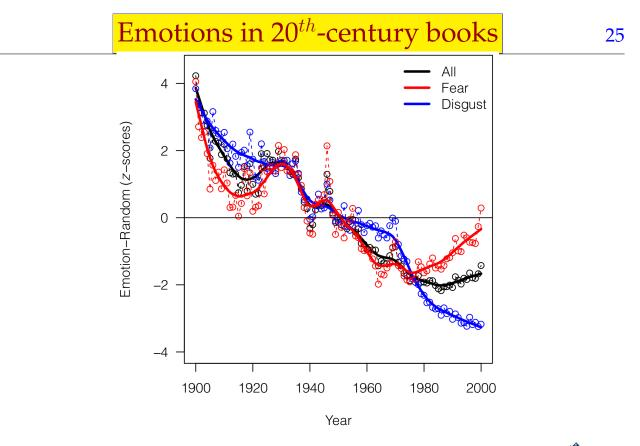
- For each word, find its fraction of occurrence w.r.t. the word *the*;
- Find μ, σ ;
- Then find deviation from the mean divided by σ .



Emotions in 20th-century books











• Julia Child: "... fat carries flavor, but perhaps instead we should give thanks to 4methylpentanoic acid."

Are there are patterns underlying ingredient combinations used in food today?



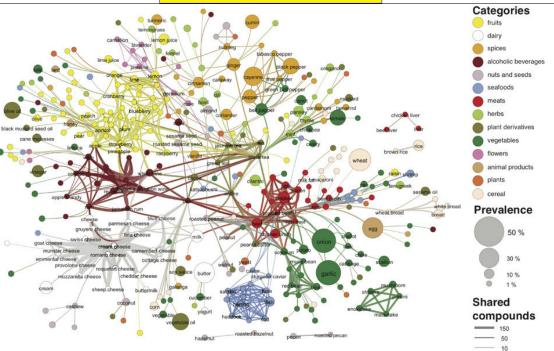
• Flavor networks

Node = ingredient, Node color = food category, Node size = ingredient prevalence in recipes.

Link between nodes that share a significant number of flavor compounds, Link thickness = number of shared compounds.



Food ingredients



Flavor network and the principles of food pairing. Ahn, Y-Y. et al. Nature Scientific Reports, 1: 196. 2011.

NEW MEXICO TECH SCIENCE • ENGINEERING • RESEARCH UNIVERSITY

• IBM Chef Watson new recipes · · · cognitive cooking!

https://www.ibmchefwatson.com



- name: Data Science / Analytics / ···
- use data and information from various sources that were created for different purposes
- perform ad-hoc interactive exploration
- new methods of visualization of result.
- ullet different from traditional methods \cdots



- different from *DBMS*: overabundance of unstructured and semistructured data: text, video, graphs.
 - "Unstructured data accounts for more than 90% of the digital universe."

www.emc.com/collateral/analyst-reports/idc-extracting-value-from-chaos-ar.pdf

Enterprise unstructured data is growing exponentially while structured data is growing linearly.

Enterprise Content Management Solutions: What You Need to Know. Forquer, B. et al. Open Text Corporation, 2005.



different from *Statistics*:
 appropriate sampling may be impossible



 different from *Machine learning*: most time is spent on wrangling (cleaning, preparation: parsing, scraping, formatting).
 RapidMiner with 1,500 algorithms for advanced analytics is a credible threat to the dominance of SAS and IBM's SPSS.

Why?

1,250 of its algorithms are for integrating, cleaning, and transforming the data prior to analysis.

http://www.datanami.com/2014/03/26/forget_the_algorithms_and_start_cleaning_your_data/



33

In the new approach, a great deal of time is spent on cleaning, slicing, dicing, merging, and formatting the data, \cdots exactly like cooking!





- Cleaning, preparing, merging are crucial.
- Ready ingredients from supermarket shelves cannot be trusted.



Food: before Industrial Farming





- Industrial farming are factories creating in
 - *vegetables* and
 - *animal products:*

that are cheap and plentiful!

But they pose dangers for health in the long term.



– vegetables

"Eating vegetables – a must for good health – may pose serious threat to health, causing nervous breakdowns, sterility and various neurotic complications because of their chemical content." — Dinesh Trivedi, Indian Minister of State for health.



– animal products:

Farmers do not own the animals they raise. Animals are made to be cannibals. Animals ingest antibiotics for growth.



Industrial farming is not cheap!

They pass on "health costs to the public – in the form of occasional salmonella, antibioticresistant diseases, polluted waters, food poisoning and possibly certain cancers" (Kristof, New York Times).



- Food processing:
 - Vitamins were a breakthrough (discovered a century ago)
 - Synthetic vitamins were manufactured;
 - At the same time packaged foods were manufactured.
 - So, synthetic vitamins were added to compensate for their loss in processing.
 Food degradation during processing was never in the news!

Unhappy Meals, Michael Pollan., New York Times Magazine. January 28, 2007.



– Food packaging: releases

* endocrine-disrupting chemicals: obesityinducing!

(Endocrine system: glands and cells \rightarrow hormones that regulate growth, metabolism, the way our bodies use food \cdots)

* And toxic chemicals (e.g., PFAs) that are carcinogenic.

http://teacherweb.com/FL/JohnAFergusonHighSchool/EddaRivera/Why-You-Can.pdf



42

"The people ... no longer trust that restaurants make a majority of their dishes themselves."" —Mark Bittman, New York Times, Jul 23, 2014



"The more we know about what's going on in our food chain the better. You've got to look at that in more depth than just the animal. It's got to be the whole system." — Dan Barber

http://www.eater.com/2014/7/25/6187223/why-farm-to-table-king-dan-barber-believes-meat-is-hyper-seasonal

So, cooks (and consumers) must be analysts. Is this possible?



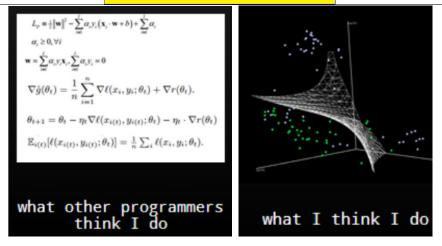
- Software applications have revolutionized the modern world; with two limitations:
 - Errors (bugs?)
 - Malware (weaknesses in architecture?)
- New applications involve machine learning.
- Machine Learning APIs?
 Choice of Features? Weights? Tuning? Training?
 Danger: no insight.



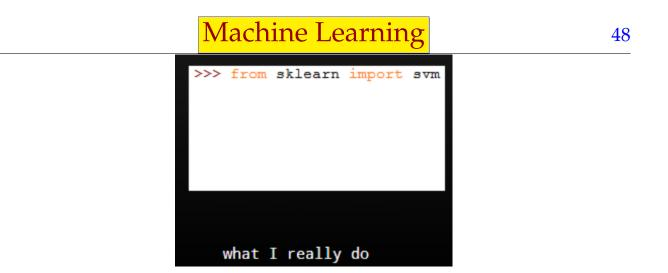




Machine Learning







http://pythonprogramming.net/machine-learning-python-sklearn-intro/



Thought

- Thought versus expression.
- It is possible to track cursor movements, log every keystroke · · ·
 - with malware
 - with hardware (within a company, it is legal.)
- But what thought would such a sequence reflect? How dangerous is an inaccurate inference regarding thought ?





• Processing (and inference) with neither insight nor validation.



Dangers

Did we ever have insight?

- Zipf's Law
- Pareto's Law
- Power law
- Benford's Law





• False confidence in predictive powers





Dangers

"the lack of theoretical coherency and understanding of how large and complex systems work will cause major problems to arise... massive complex systems are very hard to predict in cases like social or financial institutions."

— Ted M. Coopman, San Jose State U.



Dangers

• Misuse by government / big business ownership of large data sets + computational power.

"... over-reliance on data that is not well understood, is out of context, or is just plain wrong can further complicate these problems."

http://www.datanami.com/2012/07/30/pew_points_to_troubles_ahead_for_big_data/3/



54



- "... behind all the justifiable concern, however, there is hope for a better world through responsible use of data."
- Perry Hewitt, Harvard U.



55