

## On the Cloud Computing Frontier Preparing for the Perfect Storm

## Generation Z Extreme Mobility The Internet of Things

www.huawei.com

David Bernstein Special CTO and VP, Software Huawei Technologies, Ltd

dbernstein@huawei.com



The Fifth International Conference on Systems and Networks Communications

**ICSNC 2010** 

August 22-27, 2010 - Nice, France

# We are at a BIG CHANGE

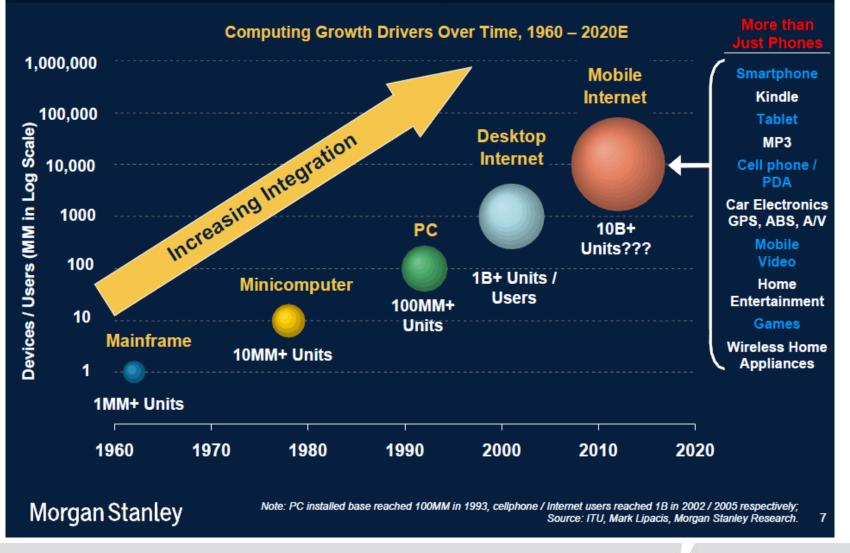
#### Tech Cycles Tend to Last Ten Years Entered Next Major Computing Cycle – Mobile Internet – 2 Years Ago





### New Computing Cycle Characteristics

Reduce Usage Friction Via Better Processing Power + Improved User Interface + Smaller Form Factor + Lower Prices + Expanded Services = 10x More Devices





Security Level:

# **Generation Z**

www.huawei.com



# **Generation Z**

- The "Digital Generation"
- Never knew life, before Mobile Phones or the Internet
- Born after 1994 and before 2004
- Generation Z makes up for nearly 18 percent of the world's population
- Poised to enter the workforce



# Stuff from The "Olden Days"

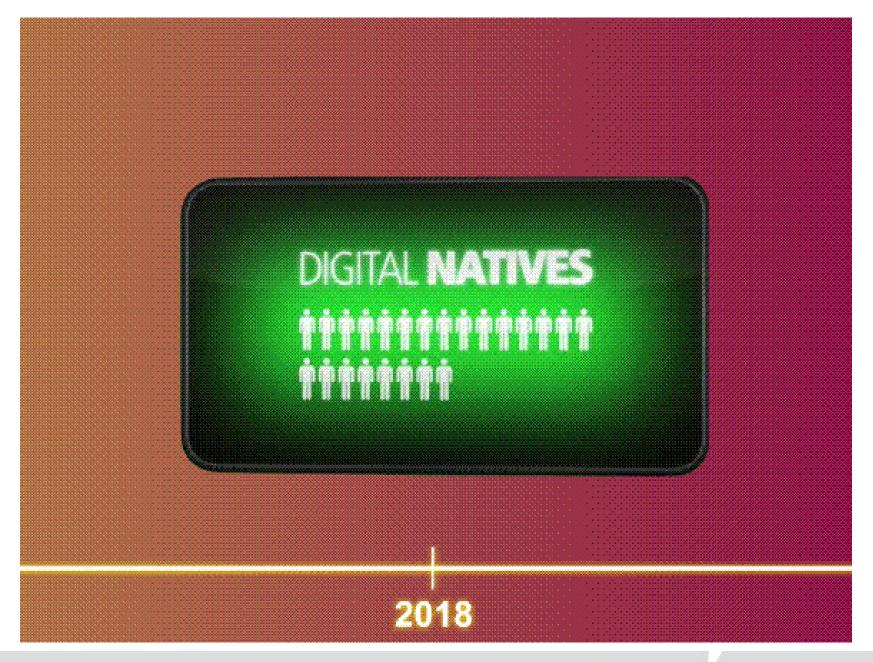




2018 we reach more than 8 billion people worldwide, 5 billion have a mobile phone, 2.5 billion including mobile internet access.

2018







### 10 Years ago we had 2 things in our pockets





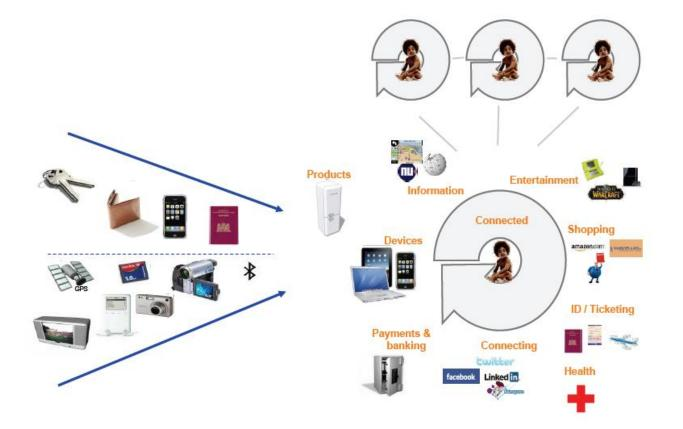
now it's 3 things



(and it's the most important)



# **Everything is now connected**





### Voice Calls on the Decline Wired Magazine Story Says the Phone Call Is Fading Away; Aug. 9, 2010—

- The average number of mobile phone calls we make every year is dropping
- Calls are getting shorter; In 2005, the average call was three minutes long, now they're not even half of that
- Between 2008 and 2010, the average number of voice minutes used by adults 18-24 dropped from about 1200 to 900



# NEWS

#### Watch One-Minute World News

#### **News Front Page**

Africa Americas Asia-Pacific Europe Middle East South Asia UK Business Health Science & Environment Technology Entertainment Also in the news

E-mail this to a friend



#### Hyper-connected generation rises

By Darren Waters Technology editor, BBC News website

Internet services such as Twitter, Jaiku and Kyte TV are giving rise to a "hyperconnected" generation.

An increasing number of applications has been launched that take advantage of "always on" connections, either over the net or on mobile devices.

Page 12



Mobiles are helping form the always-on network

Users are not just sending texts and e-mails, but are "lifecasting" words and video 24 hours a day.



#### If VoIP Leader Skype Were a Carrier, it Would be Largest 'Carrier' in World 521MM Registered Users (+41% Y/Y) & +8% of Cross-Border Calling Minutes

	*•	-		Subscribers	Y/Y	Blended	Y/Y	Market	
Rank	*Company	Туре	Region	(MM)	Growth	ARPU (US\$)	Growth	Cap (\$B)	
1	China Mobile	Wireless	China	493	19%	\$11	-10%	\$192	Skype (5)
2	Vodafone	Wireless	Europe	303	23	37	3	123	
3	Telefonica Moviles / O2	Wireless	Europe / LatAm	206	9	41	-9	137	521MM
4	China Telecom	Wireline	China	194	-9	11	4	38	Registered
5	America Movil	Wireless	LatAm	194	13	13	4	80	Users
6	Telenor	Wireless	Europe / Asia	172	8	20	-3	24	\ /
7	T-Mobile	Wireless	Europe / USA	150	6	37	-3	64	(+41% Y/Y)
8	China Unicom	Wireless	China	145	10	6	-4	32	
9	Orange	Wireless	Europe	129	9	50	0	69	
10	Bharti Airtel	Wireless	India	111	43	5	-22	25	
11	China Unicom <sup>(1)</sup>	Wireline	China	108	10	9	-18	32	
12	MTN Group	Wireless	Africa	108	34	15	-2	28	
13	Mobile TeleSystems	Wireless	Europe	101	2	8	-28	20	
14	Orascom	Wireless	Africa / Asia	89	12	6	-11	24	
15	Verizon Wireless	Wireless	USA	86	6	51	-2	86	
16	AT&T Mobility	Wireless	USA	82	9	51	1	155	
17	Telkom Indonesia	Wireless	Asia	80	32	3	-13	19	
18	Telecom Italia Mobile	Wireless	Europe / LatAm	72	2	37	2	30	
19	VimpelCom	Wireless	Russia	61	20	13	7	6	
20	NTT docomo	Wireless	Japan	55	2	61	-8	64	
21	AT&T <sup>(2)</sup>	Wireline	USA	54	-3	80	-1	155	
22	Deutsche Telekom	Wireline	Europe	54	-2	62	0	64	
23	BSNL <sup>(3)</sup>	Wireless	India	52	44	3	-35	-	
24	Turkcell	Wireless	Europe	49	-4	13	-24	15	
25	China Telecom	Wireless	China	47		8		38	
	Total			3,195	10%	\$23	2%	\$1,520	

Morgan Stanley

\* Ranking is based on subscribers. Subscribers / ARPU data as of latest quarter (CQ3:09 or CH1:09 for some carriers who report on semi-annual basis). Market Cap as of 11/17/09. Total market value excluding duplicates = \$1,231MM; (1) China Netcom merged with China Unicom in 10/08; (2) AT&T / Verizon / DT's wireline ARPU is revenue per RGU (revenue generating unit) and include business lines; (3) BSNL is owned by the Indian government. (5) Subscriber figure for Skype is registered user amount as of CQ3:09, crossborder calling minutes as of C2008, per Telegeography. Source: Company Reports, Telegeography, Morgan Stanley Research.

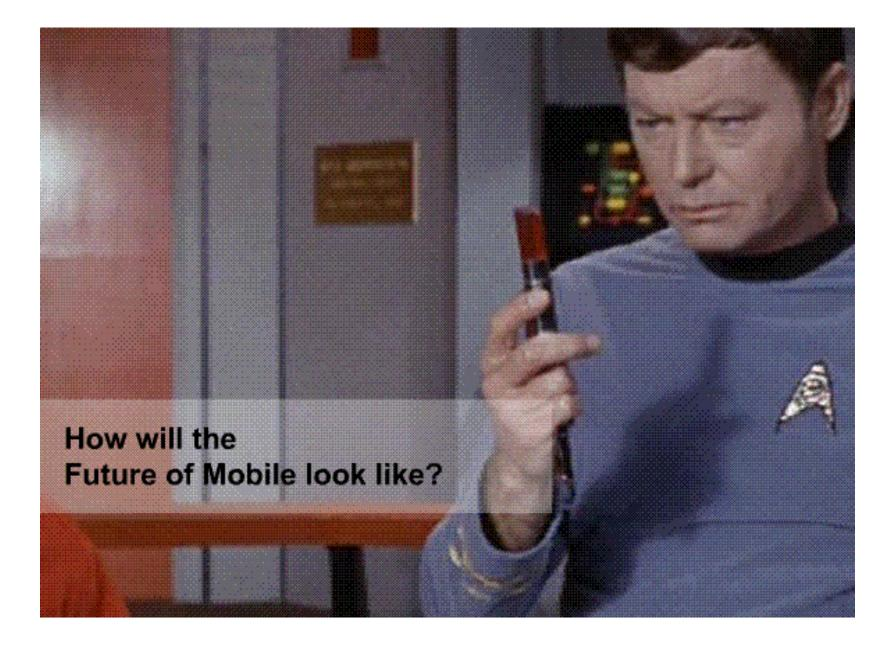


**Security Level:** 

# **Extreme Mobility**

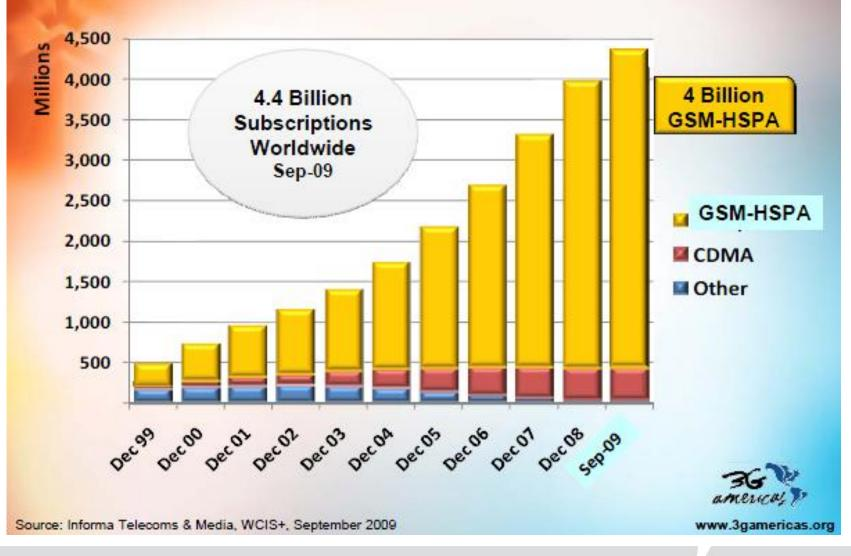
www.huawei.com







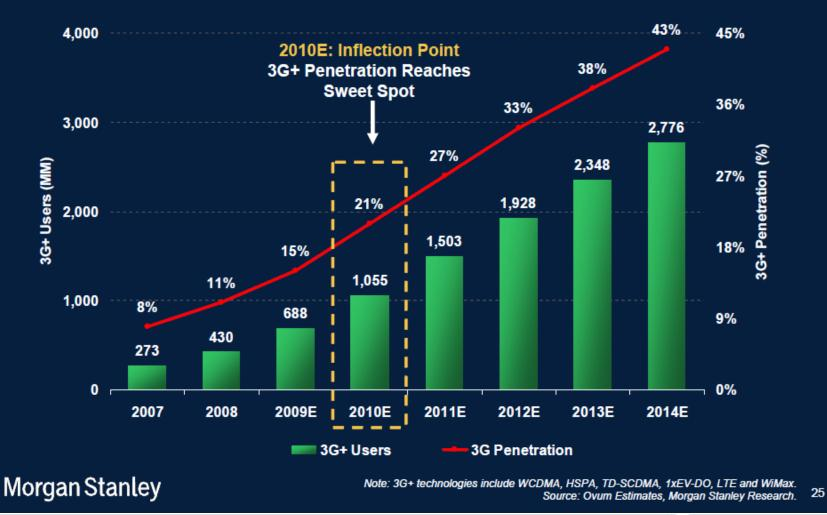
## A Decade of Technology Growth





#### Global 3G Subscribers = 2010E 'Mainstream' Inflection Point, Penetration >20%

#### Global 3G+ Subscribers & Penetration, 2007 – 2014E





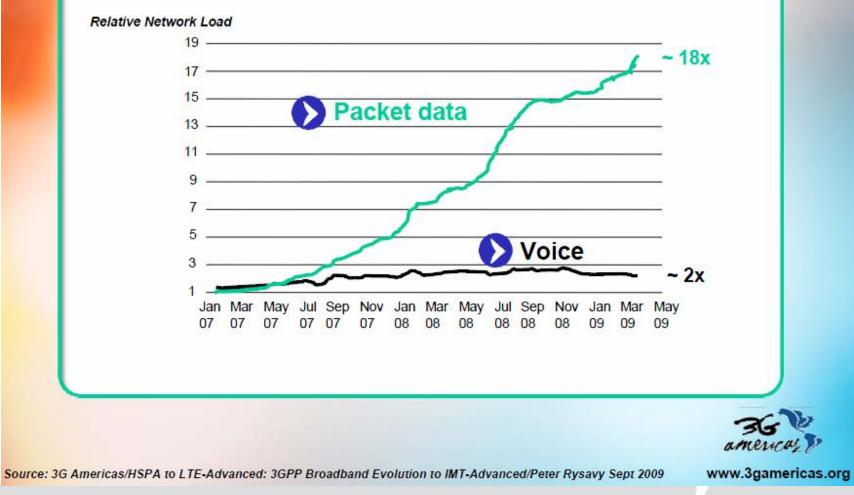
# What My Phone has Become



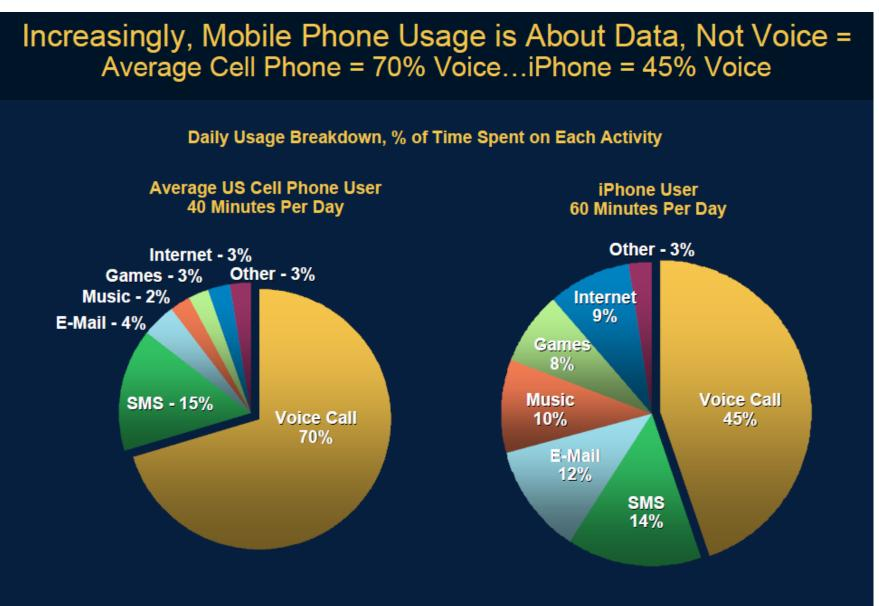


## The Rise and Rise of Data

#### **UMTS-HSPA** Voice and Data Traffic







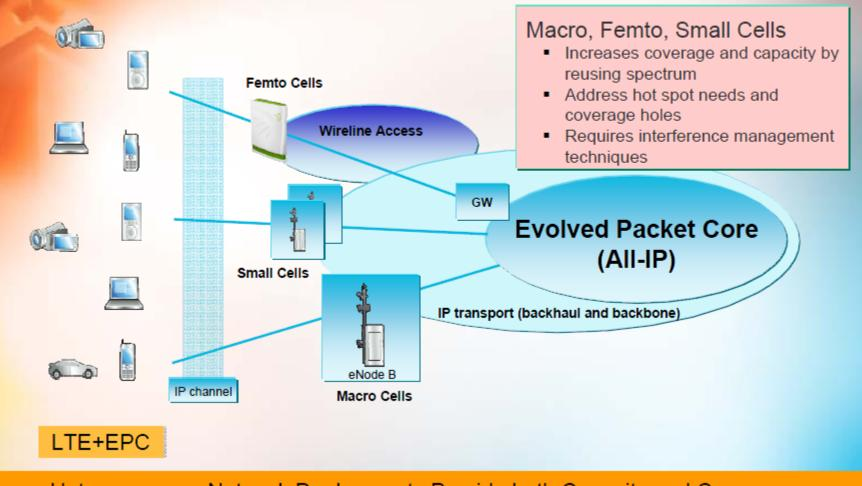
Note: CTIA estimates average voice call time per day is 27 minutes, assuming 70% of total time spent is on voice call, per iSuppli, total average time spent on cell phone is approx. 40 minutes per day. iPhone time spent per day is our estimates. Source: iSuppli ConsumerTrak survey, 10/08, Morgan Stanley Research.





52

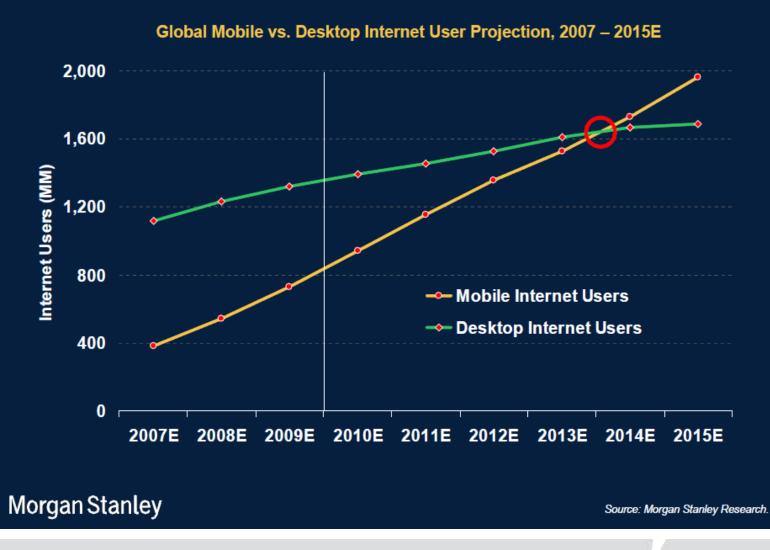
### Increasing Coverage and Capacity Heterogeneous Networks with Macro, Small, and Femto Cells



Heterogeneous Network Deployments Provide both Capacity and Coverage



#### Mobile Users > Desktop Internet Users Within 5 Years





**Security Level:** 

# **The Internet Of Things**

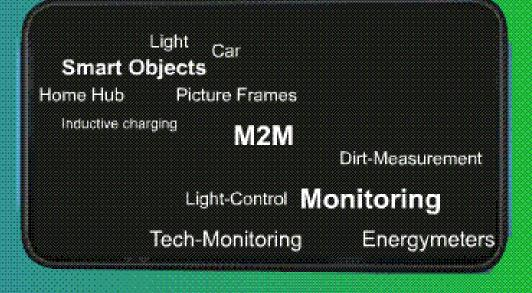
www.huawei.com



2012 we reach the barrier of 1 Trillion Networked Devices. Machine 2 Machine (M2M) communication, Smart Objects, Ubiquitous Computing create the Internet of things.

# 2012

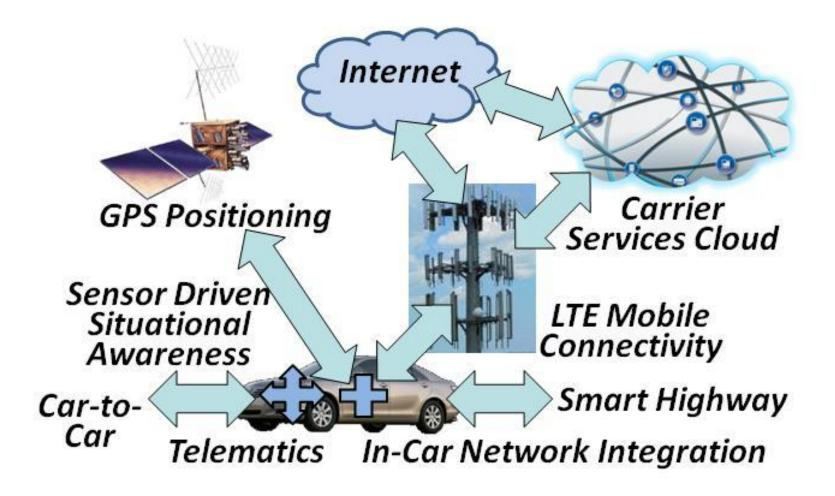








# **Fully Connected Car**







火 HUAWEI



N00/7267159/sizes/z/in/photostream/

http://www.flickr.com/photos/28 🥑









**Security Level:** 

# **Cloud Computing**

www.huawei.com



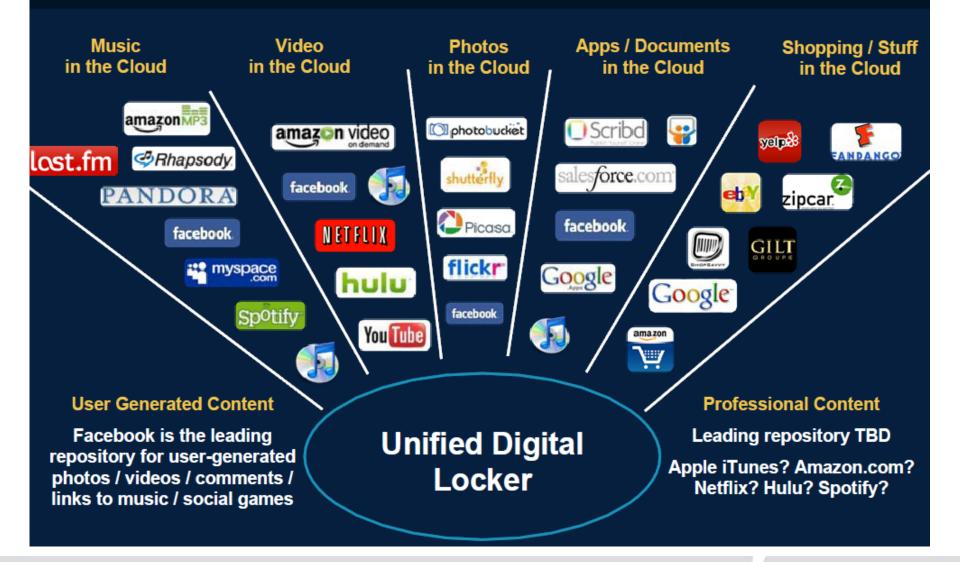
# What happens in Vegas... avs on Youtube. Facebook. Twitte

# Stays on Youtube, Facebook, Twitter, Flickr, etc





### Connectivity = Cloud Computing Consumers Expect to Get Their Stuff 24x7 from Palms of Their Hands



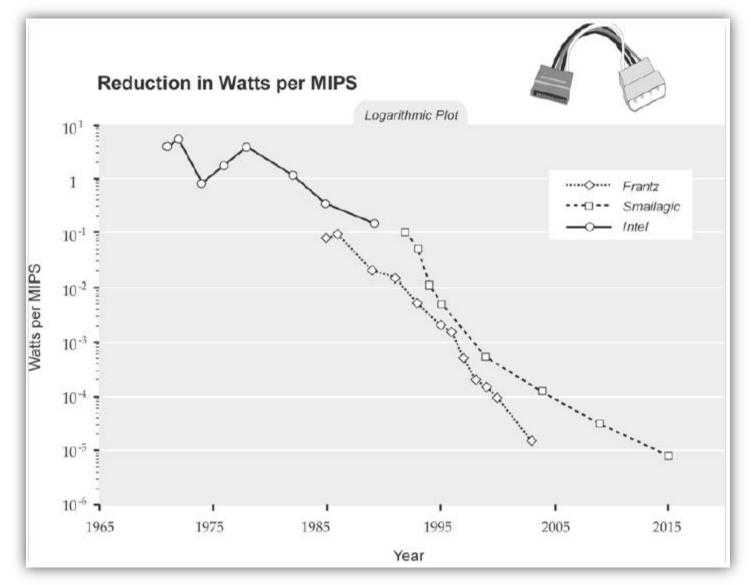


# **Cloud Computing is How.**





### Old Hardware is too expensive to keep running





# **Apple Newest Data Center**

•500,000 square feet •\$1 billion •Five times the size of Apple's existing Calif. Center





# **Microsoft's Ireland Data Center**





# **MS Container Datacenter Containers**





## **Facebook New Datacenter**





# **Google Data Center**





# **Scale of Google**





#### Instant Communication across the globe – the good and the bad





# **Some Future Predictions**

- By 2010, 35 billion devices will be connected to the Internet (nearly six devices per person on the planet).
- By 2015, Google will index approximately 775 billion pages of content.
- By 2015, movie downloads and peer-to-peer file sharing will explode to 100 exabytes, equivalent to 5 million Libraries of Congress.
- By 2015, video calling will be pervasive, generating 400 exabytes of data—the equivalent of 20 million Libraries of Congress.

- By 2015, the phone, web, email, photos, and music will explode to generate 50 exabytes of data.
- By 2020 worldwide, the average person will maintain 130 terabytes of personal data (today it is ~128 gigabytes).
- By 2020, there will be more devices than people online.
  - By 2029, 11 petabytes of storage will be available for \$100—equivalent to 600+ years of continuous, 24-hour-per-day, DVD-quality video.
- Within two years, information on the Internet will double every 11 hours.



## **Thank You!**



